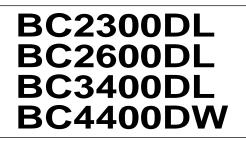
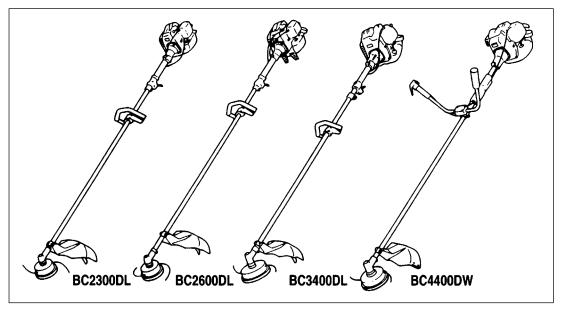


# **OWNER/OPERATOR MANUAL**

# BRUSHCUTTERS





## WARNING

The engine exhaust from this product contains chemicals known to the State of California to cause cancer, birth defects or other reproductive harm. Thank you for purchasing a RedMax product.

Before using our brushcutters, please read this manual carefully to understand the proper use of your unit.

| APPLICABLE | SERIAL NUMBERS :            |                           |
|------------|-----------------------------|---------------------------|
| BC2300DL   | DRIVE UNIT 500000000 and up | ENGINE UNIT 990639 and up |
| BC2600DL   | DRIVE UNIT 500000000 and up | ENGINE UNIT 978729 and up |
| BC3400DL   | DRIVE UNIT 100101 and up    | ENGINE UNIT 100101 and up |
| BC4400DW   | DRIVE UNIT 100101 and up    | ENGINE UNIT 100101 and up |
|            |                             |                           |



Read this manual carefully to understand all safety precautions, controls, proper operation and maintenance of your RedMax brushcutters. Failure to do so could result in serious injury.



Instructions contained in warnings within this manual marked with a symbol concern critical points which must be taken into consideration to prevent possible serious bodily injury, and for this reason you are requested to read all such instructions carefully and follow them without fail.

Note that there may be times when warning seals peel off or become soiled and impossible to read. If this happens, you should contact the dealer from which you purchased the product to order new seals and affix the new seal(s) in the required location(s).

## Notes on types of warnings

**WARNING** Instructions labeled as shown at left, concern critical steps or procedures which must be followed in order to prevent accidents which could lead to serious bodily injury or death. This mark is used to indicate instructions which must be followed without exception.

## IMPORTANT

Instructions labeled as shown at left concern steps or procedures which, if not followed correctly, could lead to mechanical failure, breakdown, or damage.

### NOTE

Used to label supplementary instructions designed to provide hints or directions useful in the use of the product.

### CONTENTS

| SAFI | ETY PRECAUTIONS4   |
|------|--|
|      | IN ORDER TO ENSURE PROPER AND SAFE OPERATION OF YOUR BRUSHCUTTER |
|      | WORK GEAR AND CLOTHING   |
|      | WARNINGS CONSIDERING HANDLING OF FUEL                            |
|      | THINGS TO CHECK BEFORE USING YOUR BRUSHCUTTER                    |
|      | THINGS TO CHECK BEFORE STARTING UP THE ENGINE                    |
|      | AVOID NOISE PROBLEM  |
|      | THINGS TO BE CAREFUL ABOUT WHEN USING YOUR BRUSHCUTTER           |
|      | NOTES ON CARE AND MAINTENANCE OF YOUR BRUSHCUTTER                |
| SET  | UP   |
|      | MOUNTING ENGINE  |
|      | INSTALLING HANDLE  |
|      | INSTALLING DEBRIS GUARD<br>CONNECTING THROTTLE WIRE              |
|      | CONNECTING SWITCH WIRES  |
|      | PUTTING ON WAIST PAD   |
|      | INSTALLING CUTTING HEAD  |
| FUE  | L 11   |
|      | L HOW TO MIX FUEL  |
|      | FUELING THE UNIT   |
|      | RATION   |
| OFE  | STARTING ENGINE  |
|      | STOPPING ENGINE  |
|      | ADJUSTING IDLING SPEED   |
|      | LINE HEAD USAGE  |
|      | METAL BLADE USAGE  |
| OPT  | IONAL BLADE USAGE  |
| 0111 | CHOOSE THE BLADE   |
|      | SET UP   |
|      | STARTING ENGINE  |
|      | CUTTING METHOD   |
|      | OPERATION  |
|      | CONTROLLING BLADE BOUNCE   |
|      | MAINTENANCE  |
|      | TRANSPORTING THE UNIT  |
| MAIN | NTENANCE   |
|      | REFILLING TRIMMING LINE  |
|      | AIR FILTER   |
|      | FUEL FILTER  |
|      | SPARK PLUG   |
|      | MUFFLER<br>SPARK ARRESTER  |
|      | GEAR CASE  |
| eto  |  |
|      | RAGE   |
| SPE  | CIFICATIONS  |
| PAR  | TS LIST  |
|      | BC2300DL 26. 28  |
|      | BC2600DL 26. 30  |
|      | BC3400DL   |
|      | BC4400DW 36. 38  |

#### In order to ensure proper and safe operation of your brushcutter

• Read this Owner/Operator Manual carefully. Be sure you understand how to operate this unit properly before you use it. Failure to do so could result in serious injury.



- Be sure to keep this manual handy so that you may refer to it later whenever any questions arise. Also note that you are requested to contact the dealer from whom you purchased the product for assistance in the event that you have any questions which cannot be answered herein.
- Always be sure to include this manual when selling, lending, or otherwise transferring the ownership of this product.
- This product has been designed for use in cutting grass, and it should never be used for any other purpose since doing so could result in unforeseen accidents and injuries occurring.
- You should never use this brushcutter when under the influence of alcohol, when suffering from exhaustion or lack of sleep, when suffering from drowsiness as a result of having taken cold medicine, or at any other time when a possibility exists that your judgment might be impaired or that you might not be able to operate the brushcutter properly and in a safe manner. Also be sure never to allow children or anyone unable to fully understand the directions given in this manual to use this brushcutter.



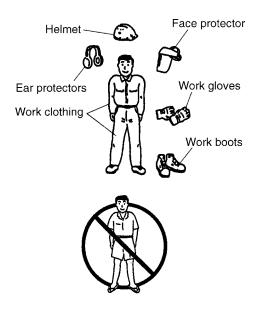
• Avoid running the engine indoors. The exhaust gases contain harmful carbon monoxide.



- Never use your brushcutter under circumstances like those described below:
  - 1. When the ground is slippery or when other conditions exist which might make it not possible to maintain a steady posture while using the brushcutter.
  - 2. At night, at times of heavy fog, or at any other times when your field of vision might be limited and it would be difficult to gain a clear view of the area where the brushcutter is to be used to ensure safety.
  - 3. During rain storms, during lightning storms, at times of strong or gale-force winds, or at any other times when weather conditions might make it unsafe to use this product.
- When using this product for the first time, before beginning actual work, take the brushcutter to a wide, clear, open space, turn on the power, and practice handling the brushcutter until you are sure that you will be able to handle in it properly in actual operation.
- Lack of sleep, tiredness, or physical exhaustion results in lower attention spans, and this in turn leads to accidents and injury. When planning your work schedule, allow plenty of time to perform the work of cutting and allow plenty of time for rest. Limit the amount of time over which the brushcutter is to be used continuously to somewhere around 30~40 minutes per session, and take 10~20 minutes of rest between work sessions. Also try to keep the total amount of work performed in a single day under 2 hours or less.

#### Work gear and clothing

- When using your brushcutter, always be sure to wear strong, durable, work clothing; shirts should be long-sleeved shirts and pants should be full-length pants reaching down to the ankles.
- Always be sure to wear helmet and face protector when using your brushcutter.
- When using your brushcutter, always be sure to wear thick work gloves to protect your hands and non-slip-sole work boots to prevent you from slipping. Never use your brushcutter when wearing pants with loose cuffs, when wearing sandals, or when barefoot.
- When using your brushcutter for an extended period of time, you should wear ear protectors to protect yourself from loss of hearing from overexposure to high levels of sound.



#### Warnings considering handling of fuel

• The engine of the RedMax® brushcutter is designed to run on a mixed fuel which contains highly flammable gasoline. This fuel is highly flammable and you should never store cans of fuel or refill the tank of the brushcutter in any place where there is a boiler, stove, wood fire, electrical sparks, welding sparks, or any other source of heat or fire which might ignite the fuel.



- Smoking while operating the brushcutter or refilling its fuel tank is extremely dangerous. Always be sure to keep lit cigarettes away from the brushcutter at all times.
- When refilling the tank, always turn off the engine first and take a careful look around to make sure that there are no sparks or open flames anywhere nearby before refueling.
- If any fuel spillage occurs during refueling, always be sure to use a dry rag to wipe any fuel which has been spilled onto the brushcutter before turning the engine back on again.
- After refueling, screw the fuel cap back tightly onto the fuel tank and then carry the brushcutter to a spot 10 feet (3m) or more away from where it was refueled before turning on the engine.

#### Things to check before using your brushcutter

- Before beginning work, look around carefully to get a feel for the shape of the land, grass to be trimmed, and whether or not there are any obstacles which might get in the way while working, and remove any obstacles before beginning work.
- The area within a perimeter of 50 feet (15m) of the person using the brushcutter should be considered a hazardous area into which no one should enter while the brushcutter is in use, and when necessary yellow warning rope, warning signs, or some other form of warnings should be placed around the perimeter of the area. When work is to be performed simultaneously by two or more persons, care should also be taken to constantly look around or otherwise check for the presence and locations of other people using brushcutters within the work area so as to maintain a distance between each person sufficient to ensure safety.
- Before beginning work, each component of the brushcutter should be checked to make sure that it is in proper working order and to make sure that there are no loose screws or bolts, fuel leaks, ruptures, dents, or any other problems which might interfere with safe operation. Be especially careful at this time to check that there is nothing wrong with the blades or with the joints by which the blades are attached to the brushcutter.

# Things to check before starting up the engine

• Take a careful look around to make sure that no obstacles exist within a perimeter of 15 feet (5m) or less around the brushcutter before starting the engine.



- The RedMax brushcutter is equipped with a centrifugal clutch mechanism which causes the cutting blades to begin to rotate as soon as the engine is started by putting the throttle into the start position. When starting the engine, place the body of the brushcutter onto the ground in a flat clear area and hold it firmly in place so as to ensure that neither the blades nor the throttle come into contact with any obstacles when the engine starts up.
- Never place the throttle into the high speed position when starting the engine.
- After starting up the engine, check to make sure that the blades stop rotating when the throttle is moved fully back to its original position. If the blades continue to rotate even after the throttle has been moved fully back, turn off the engine and take the unit to your authorized Red Max servicing dealer for repair.

#### ■ AVOID NOISE PROBLEM

#### NOTE

Check and follow the local regulations as to sound level and hours of operations for brushcutter.

• In general, operate brushcutters between 8a.m.and 5p.m.on week days and 9a.m.to 5p.m.weekends. Avoid using brushcutter late at night and/or early in the morning.

#### Things to be careful about when using your brushcutter

- When using your brushcutter, grip the handles of the brushcutter firmly with both hands, place your feet slightly apart (slightly further apart than the width of your shoulders) so that your weight is distributed evenly across both legs, and always be sure to maintain a steady, even posture while working.
- Maintain the speed of the engine at the level required to perform cutting work, and never raise the speed of the engine above the level necessary.
- Always be sure never to allow other persons to come within the work area while cutting.
- Be especially careful not to slip if it is raining or if rain has just stopped, as the ground is likely to be slippery at such times.
- If the grass or other object gets caught in the blade during operation, always be sure to turn off the engine before removing the object.
- Guard against hazardous situations at all times. Warn adults to keep pets and children away from the area. Establish a safe method for gaining your attention during operation. Be careful if you are approached.
- If someone calls out or otherwise interrupts you while working, always be sure to turn off the engine before turning around.
- Keep operation area clear of all persons, particularly small children and pets. Injury may result from flying debris.
- Never touch the spark plug or plug cord while the engine is in operation. Doing so may result in being subjected to an electrical shock.



• Never touch the muffler, spark plug, or other metallic parts of the engine while the engine is in operation or immediately after shutting down the engine. These metallic parts reach high temperatures during operation and doing so could result in serious burns.



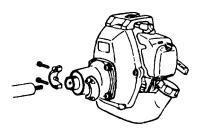
- When you finish cutting in one location and wish to continue work in another spot, turn off the engine, place the protective cover over the blades, and turn the brushcutter so that the blade face away from your body before carrying it to the new location.
- Never transport the brushcutter over rough roads over long distances without removing all fuel from the fuel tank. If doing so, fuel might leak from the tank during transport.

#### Notes on care and maintenance of your brushcutter

- In order to maintain your brushcutter in proper working order, perform the maintenance and checking operations described in this manual at regular intervals. In the event that any parts must be replaced or any maintenance or repair work not described in this manual must be performed, please contact a representative from the store nearest RedMax authorized servicing dealer for assistance.
- Under no circumstances should you ever take apart the brushcutter or alter it in any way. Doing so might result in the brushcutter becoming damaged during operation or the brushcutter becoming unable to operate properly.
- Always be sure to turn off the engine before performing any maintenance or checking procedures.
- When sharpening, removing, or reattaching the blade, be sure to wear thick, sturdy gloves and use only proper tools and equipment to prevent injury.
- When replacing blade or any other parts or when replacing the oil or any lubricants, always be sure to use only RedMax products or products which have been certified by RedMax for use with the RedMax brushcutter.
- Do not use any accessory or attachment other than those bearing the RedMax mark and recommended for the unit.

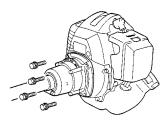
#### MOUNTING ENGINE (BC2300DL & BC2600DL)

- 1. Remove the clamp temporarily attached to the clutch housing.
- 2. Push the driveshaft toward the gearcase and rotate it by hand to check that the driveshaft is engaged with the gears.
- 3. Insert the shaft tube into the clutch housing until it bottoms. When difficult to engage, twist the engine slightly.
- 4. Align the positioning holes on the clutch housing and the shaft tube and fit the boss on the clamp into the holes. Fasten the clamp securely.



#### (BC3400DL & BC4400DW)

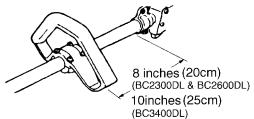
• Put the engine onto the clutch side end of the driveshaft assembly, making the fuel tank and the cutter head come to the same side. Attach the engine firmly with the 4 screw provided.

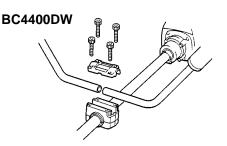


#### ■ INSTALLING HANDLE

• Mount the handle to the shaft tube and clamp it at your best operating position.

BC2300DL/BC2600DL/BC3400DL





#### ■ INSTALLING DEBRIS GUARD

• Put the debris guard on the shaft tube near the gear box, attach it with the 2 screws and hardware provided.

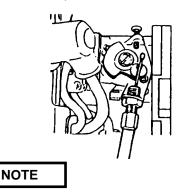


#### ■ CONNECTING THROTTLE WIRE

1. Remove the air cleaner cover.



2. Connect the end of the throttle wire to the joint on the top of the carburetor.



#### (BC3400DL & BC4400DW)

• When installing the cleaner cover, make sure to put the high-tension wire in it.

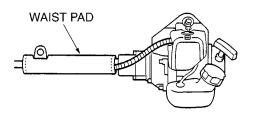
#### ■ CONNECTING SWITCH WIRES

• Connect the switch wires between the engine and the main unit. Pair the wires of the same color.

#### PUTTING ON WAIST PAD

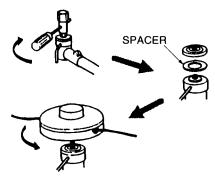
#### (BC4400DW only)

• Warp the waist pad around the shaft tube and the throttle wire.



#### ■ INSTALLING CUTTING HEAD

- 1. While locking the gear shaft by inserting the attached bar into the upper holder and the gear box, loosen and remove the hexagon bolt(left-handed)
- 2. Fit the spacer attached to the head assembly between the upper and lower holders. Then screw in the cutting head to the gear shaft over the holders. Handtighten it securely.



### WARNING

• Gasoline is very flammable. Avoid smoking or bringing any flame or sparks near fuel. Make sure to stop the engine and allow it cool before refueling the unit. Select outdoor bare ground for fueling and move at least 3m(10ft) away from the fueling point before starting the engine.



• The RedMax engines are lubricated by oil specially formulated for air-cooled 2-cycle gasoline engine use. If RedMax oil is not available, use an anti-oxidant added quality oil expressly labeled for air-cooled 2-cycle engine use.

#### RECOMMENDED MIXING RATIO GASOLINE 32:OIL 1



• Exhaust emission are controlled by the fundamental engine parameters and components(eq., carburation, ignition timing and port timing) without addition of any major hardware or the introduction of an inert material during combustion.

32:1 MIXING CHART

| GASOLINE    | gal.  | 1  | 2  | 3  | 4   | 5   |
|-------------|-------|----|----|----|-----|-----|
| 2-CYCLE OIL | fl.oz | 4  | 8  | 12 | 16  | 20  |
|             |       |    |    |    |     |     |
| GASOLINE    | liter | 1  | 2  | 3  | 4   | 5   |
| 2-CYCLE OIL | ml    | 32 | 64 | 96 | 128 | 160 |

- •These engines are certified to operate on unleaded gasoline.
- •Make sure to use gasoline with a minimum octane number of 90 ROZ(USA/Canada : pump octane min.87)
- Unleaded gasoline is recommended to reduce the contamination of the air for the sake of your health and the environment.

• Poor quality gasolines or oils may damage sealing rings, fuel lines or fuel tank of the engine.

#### ■ HOW TO MIX FUEL

- 1. Measure out the quantities of gasoline and oil to be mixed.
- 2. Put some of the gasoline into a clean, approved fuel container.
- 3. Pour in all of the oil and agitate well.
- 4. Pour in the rest of gasoline and agitate again for at least one minute.
- 5. Put a clear indication on the outside of the container to avoid mixing up with gasoline or other containers.
- 6. Indicate the contents on outside of container for easy identification.

#### ■ FUELING THE UNIT

- 1. Untwist and remove the fuel cap. Rest the cap on a dustless place.
- 2. Put fuel into the fuel tank to 80% of the full capacity.
- 3. Fasten the fuel cap securely and wipe up any fuel spillage around the unit.

## WARNING

- 1. Select bare ground for fueling.
- 2. Move at least 10 feet (3 meters) away from the fueling point before starting the engine.
- 3. Stop the engine before refueling the unit.

#### FOR YOUR ENGINE LIFE, AVOID;

- 1. FUEL WITH NO OIL(RAW GASOLINE) It will cause severe damage to the internal engine parts very quickly.
- GASOHOL It can cause deterioration of rubber and/or plastic parts and disruption of engine lubrication.
- 3. OIL FOR 4-CYCLE ENGINE USE or WATER COOLED 2-CYCLE ENGINE USE – It can cause spark plug fouling, exhaust port blocking, or piston ring sticking.
- 4. Mixed fuels which have been left unused for a period of one month or more may clog the carburetor and result in the engine failing to operate properly.

### 

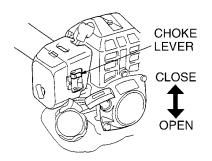
• Keep bystanders and animals at least 50 feet (15m) away from the operating point. If you are approached, immediately stop the engine.

#### STARTING ENGINE

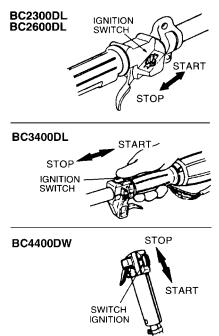
- 1. Rest the unit on a flat, firm place. Keep the cutting head off the ground and clear of surrounding objects as it will start rotating upon starting of the engine.
- 2. Pump the primer until fuel flows out in the clear tube.



3. Move the choke lever upward to close the choke.

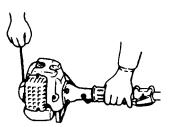


4. Shift the ignition switch to the START position.



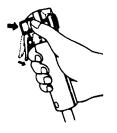
#### 5. (For BC2300DL/BC2600DL/BC3400DL)

• While pulling the throttle lever with the little finger of your left hand, pull the starter rope.



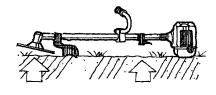
#### (For BC4400DW)

• Lock the throttle lever at the start position as shown in the figure right. While holding the unit firmly against the ground, pull the starter rope vigorously.



### 

• The product is equipped with a centrifugal clutch mechanism, so the cutting attachment begins to rotate as soon as the engine is started by putting the throttle into the start position. When starting the engine, place the product onto the ground in a flat clear area and hold it firmly in place so as to ensure that neither the cutting part nor the throttle come into contact with any obstacle when the engine starts.



#### NOTE

- Avoid pulling the rope to its end or returning it by releasing the knob. Such actions can cause starter failures.
- 6. When the engine has started, move the choke lever gradually downward to open the choke.
- 7.Allow the engine to warm up for a half minute before starting operation.

#### NOTE

- 1. When restarting the engine immediately after stopping it, leave the choke open.
- 2.Overchoking can make the engine hard to start due to excess fuel. When the engine failed to start after several attempts, open the choke and repeat pulling the rope, or remove the spark plug and dry it.

#### STOPPING ENGINE

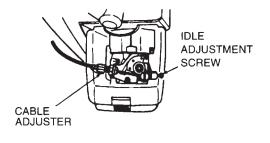
- 1. Release the throttle lever and run the engine for a half minute.
- 2. Shift the ignition switch to the STOP position.

### NOTE

• Except for an emergency, avoid stopping the engine while pulling the throttle lever.

#### ADJUSTING IDLING SPEED

- 1. When the engine tends stop frequently at idling mode, turn the adjusting screw clockwise.
- 2. When the cutting head keeps rotating after releasing the trigger, turn the adjusting screw counter-clockwise.



## NOTE

• Warm up the engine before adjusting the idling speed.

#### LINE HEAD USAGE

## 

- 1. Always wear eye protection such as safety goggles. Never lean over the rotating cutting head. Rocks or other debris could be thrown into eyes and face and cause serious personal injury.
- 2. Keep the debris guard attached in place at all times when the unit is operated.

#### TRIMMING GRASS AND WEEDS

- Always remember that the TIP of the line does cutting. You will achieve better results by not crowding the line into the cutting area. Allow the unit to trim at its own pace.
- 1. Hold the unit so the head is off the ground and is tilted about 20 degrees toward the sweep direction.

- 2. Use full throttle when cutting.
- 3. You can avoid thrown debris by sweeping from your left to the right.
- 4. Use a slow, deliberate action to cut heavy growth. The rate of cutting motion will depend on the material being cut. Heavy growth will require slower action than will light growth.
- 5. Never swing the unit so hard as you are in danger of losing your balance or control of the unit.
- 6. Try to control the cutting motion with the hip rather than placing the full workload on the arm and hands.
- 7. Take precautions to avoid wire, grass and dead, dry, long-stem weeds from wrapping around the head shaft. Such materials can stall the head and cause the clutch to slip, resulting in damage to the clutch system if repeated frequently.

#### ADJUSTING THE LINE LENGTH

- Your brushcutters is equipped with a semiauto type nylon line head that allows the operator to advance the line without stopping the engine. When the line becomes short, lightly tap the head on the ground while running the engine at full throttle.
- Each time the head is bumped, the line advance about 1 inch(25.4 mm). For better effect, tap the head on bear ground or hard soil. Avoid bumping in thick, tall grass as the engine may stall by overload.

## **Optional blade usage**

| OPT1<br>CUTTER<br>APPLICATION | Saw blade         | 8-teeth blade     | 4-teeth blade     | Nylor<br>he | n line<br>ad |
|-------------------------------|-------------------|-------------------|-------------------|-------------|--------------|
| CHART                         | 6298-11313<br>10" | 6298-15343<br>10" | 6298-14343<br>10" | PT104<br>4" | PT100<br>6"  |
| BC2300DL                      |                   |                   |                   | 0           |              |
| BC2600DL                      |                   |                   |                   | 0           |              |
| BC3400DL                      | 0                 | 0                 | 0                 |             | 0            |
| BC4400DW                      | 0                 | 0                 | 0                 |             | 0            |
| Under growth                  | 0                 |                   |                   |             |              |
| Heavy weeds                   |                   | 0                 |                   |             |              |
| Light<br>weeds                |                   |                   | 0                 |             |              |
| Grass                         |                   |                   |                   | C           | )            |

#### ■ CHOOSE THE BLADE

Choose a suitable recommended cutting attachment according to the object to be cut. (OPT1)

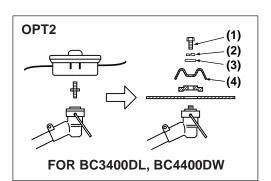
• When replacing blade always be sure to use products which have been certified by RedMax.

## 

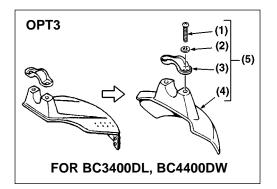
 When sharpening, removing, or reattaching the blade, be sure to wear thick, sturdy gloves and use only proper tools and equipment to prevent injury.

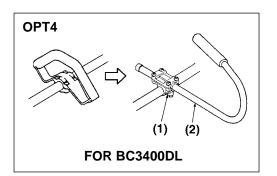
#### SET UP

- 1. Detach the line head assembly completely. (OPT2)
- 2. Put on the blade, making the marked side face the holder, put on the outer holders, and fasten the blade with the blade nut. (OPT2)
- (1) Bolt : 3579-33260 (M8, LH)
- (2) Spring washer : 3310-43210
- (3) Plane washer : 01643-30823
- (4) Cover : 3520-13284



## Optional blade usage





## IMPORTANT

Change to the debris guard which is suitable for the metal blade. (OPT3)

| (1) Bolt          | : 3540-24130 x 2 pieces |
|-------------------|-------------------------|
| (2) Spring washer | : 0290-20615 x 2 pieces |
| (3) Clamp         | : 3541-24121            |
|                   |                         |

- (4) Guard : 3541-24112
- (5) Guard ass'y : 3541-24001

TIGHTENING TORQUE: 130~174 in-lbs (14.7~19.6 N.m.)

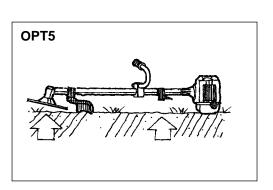
## IMPORTANT

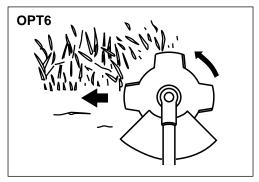
Change the loop handle to the J-handle for safe operation. (OPT4) (1) Bracket : 3532-14102

(2) J-handle : 6367-14200

#### STARTING ENGINE

Please refer to P.10 ■ **STARTING ENGINE** 



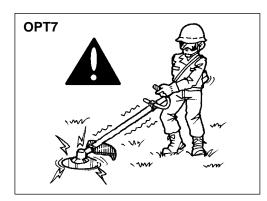



## 

• The product is equipped with a centrifugal clutch mechanism, so the cutting attachment begins to rotate as soon as the engine is started by putting the throttle into the start position. When starting the engine, place the product onto the ground in a flat clear area and hold it firmly in place so as to ensure that neither the cutting part nor the throttle come into contact with any obstacle when the engine starts.

#### CUTTING METHOD

- a) Use the front left side cutting.
- b) Guide the blade from your right to left with it tilted slightly to your left. (OPT6)
- c) When mowing a wide area, start working from your left end to avoid interference of cut grass.
- d) The blade may be seized by weeds if the engine speed is too low, or the blade cuts too deep into weeds. Adjust the engine speed and cutting





depth according to the condition of object.

## 

- If the grass or other object gets caught in the blade, or if the unit starts to shake or vibrate, turn off the engine and check the whole unit. Change the blade if it has been damaged.
- Turn off the engine and make sure the blade has completely stop before checking the blade, and removing any object got caught in.

#### OPERATION

- 1. Check the bolt to fasten the blade and be sure the bolt has no fault, and no abrasion.
- Be sure that the blade and the holder have been fastened according to instruction and the blade turns smoothly without abnormal noise. (OPT7)

## 

- The rotating parts fastened incorrectly may cause serious accident to the operator.
- Make sure that the blade is not bent, warped, cracked, broken or damaged.
- If you find any error to the blade, discard it and change new one which is certified by RedMax.
- By using the shoulder strap, hang the unit on your right side. Adjust the strap length so that the cutting head may become parallel to the ground.(OPT8)

## WARNING

Make sure to use shoulder strap and debris guard. If not, it is vary dangerous when you slip or lose your balance.

## 

#### ■ CONTROLLING BLADE BOUNCE

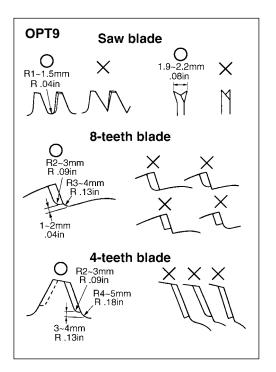
• Kick out can cause serious personal injury. Carefully study this section. It is important that you understand what causes kick out, how you can reduce the chance of kick out and how you can remain in control of the unit if kick out does occur.

#### 1. What causes kick out:

 Kick out can occur when the moving blade contacts an object that it cannot cut. This contact causes the blade to stop for an instant and then suddenly move or "bounce" away from the object that was hit. The operator can lose control of the unit and the blade can cause serious personal injury to the operator or any person nearby if the blade contacts any part of the body.

#### 2. How you can reduce the chance of kick out:

- a. Recognize that kick out can happen. By understanding and knowing about bounce, you can help eliminate the element of surprise.
- b. Cut fibrous weeds and grass only. Do not let the blade contact materials it cannot cut such as hard, woody vines and brush or rocks, fences, metal, etc
- c. Be extra prepared for bounce if you must cut where you cannot see the blade making contact such as in areas of dense growth.
- d. **Keep the blade sharp.** A dull blade increase the chance of bounce.
- e. Avoid feeding the blade too rapidly. The blade can bounce away from material being cut if the blade is fed faster than its cutting capability.
- f. Cut only from your right to your left.
- g. Keep your path of advance clear of material that has been cut and other debris.



#### 3. How you can maintain the best control:

- a. Keep a good, firm grip on the unit with both hands. A firm grip can help neutralize bounce.
   Keep your right and left hands completely around the respective handles.
- b. Keep both feet spread apart in a comfortable stance and yet braced for the possibility that the unit could bounce. Do not overreach. Keep firm footing and balance.

#### ■ MAINTENANCE

#### BLADE

- Check the blade and the fasteners for looseness, cracking, or bending.
- Check the cutting edges and reform with a flat file.

Point (OPT8) :

- 1. Keep the end corner sharp.
- 2. Round the root of the edge, using round file.
- 3. Do not use water when using a grinder.

### IMPORTANT

- It is recommended that filing should be done by professionals.
- Especially regarding filing the saw blade, Leave it to the professionals.

#### ■ TRANSPORTING THE UNIT

- When you finish cutting in one location and wish to continue work in another spot, turn off the engine, and lift up the unit and carry it paying attention fo the blade.
- Never forget to place the protective cover over the blades.
- When transporting the unit over long distances, detach the blade fix the unit by ropes.

## 

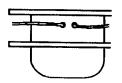
- Always be sure to stop the engine before inspecting the brushcutter for problems or performing maintenance.
- Never alter the brushcutter or take the engine apart.
- When replacing parts, always be sure to use only RedMax products or products which have been certified by RedMax for use with the RedMax brushcutter.
- Things to check before using brushcutter

#### ■ REFILLING TRIMMING LINE

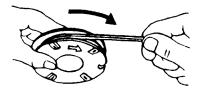
- 1. For replacement line, use a diameter of .095 in(2.4 mm). The spool is capable for a line upto 27 ft(8 m)on the 4" head, and 46 ft(14m)on the 6" head. Avoid using a larger line as it may cut down the trimming performance. For safety reasons, do not use metalreinforced line.
- 2. Pinch the slotted area on the both sides of the spool housing to unhook the bottom cap.



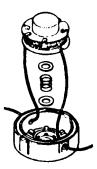
3. Take out the spool and pull off the old line. Put one end of new line through the spool holes and pull it until the length is equal between each part of the line.



4. Wind up the line in the correct as indicated on the spool.



5. Hook each end of the line in the slot on the edge of the spool, and then put the ends through the eyelets on the housing. Make sure that the spring and the washers are in place.



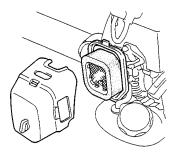
- 6. While holding the spool against the housing, pull the line ends to release them from the slot.
- 7. Line up the slot on the bottom cap with the hook on the housing, press the cap against the housing until it clicks.

## 

 Make sure that the engine has stopped and is cool before performing any service to the brushcutter. Contact with moving cutting head or hot muffler may result in a personal injury.

#### AIR FILTER

• The air filter, if clogged, will reduce the engine performance. Monthly check and clean the filter element in warm, soapy water as required. Dry completely before installing. If the element is broken or shrunk, replace with a new one.



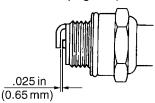
#### ■ FUEL FILTER

• When the engine runs short of fuel supply, check the fuel cap and the fuel filter for blockage.



#### SPARK PLUG

• Starting failure and mis-firing are often caused by a fouled spark plug. Periodically clean the spark plug and check that the spark gap is in the correct range. For a replacement plug, use the correct type specified by RedMax(See SPECIFI-CATIONS on the page 23).



• REPLACEMENT PLUG IS A CHAMPION RCJ6Y OR THE EQUIVALENT, SUCH AS BOSCH WSR8E OR NGK BPMR7A.

### IMPORTANT

- Note that using any spark plugs other than those designated may result in the engine failing to operate properly or in the engine becoming overheated and damaged.
- To install the spark plug, first turn the plug until it is finger tight, then tighten it a quarter turn more with a socket wrench.

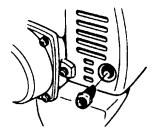
#### ■ MUFFLER

### 

 Inspect periodically, the muffler for loose fasteners, any damage or corrosion. If any sign of exhaust leakage is found, do not use the brushcutter and have it repaired immediately. •Note that failing to do so may result in the engine catching on fire.

#### SPARK ARRESTER

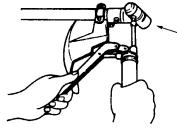
• The muffler is equipped with a spark arrester to prevent red hot carbon from flying out of the exhaust outlet. Periodically inspect and clean as necessary with a wire brush. In the State of California it is required by law (Section 4442 of the California Public Resources Code) to equip a spark arrester when a gas powered tool is used in any forest covered, brush covered, or grass covered unimproved land.



#### GEAR CASE

• The reduction gears are lubricated by multipurpose, lithium-based grease in the gear case. Supply new grease every 50 hours of use or more often depending on the job condition.

Remove the cutter holders before installing new grease to arrange for old grease to exit.



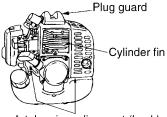
#### ■ INTAKE AIR COOLING VENT

#### WARNING

- Never touch the cylinder, muffler, or spark plugs with your bare hands immediately after stopping the engine. The engine can become very hot when in operation, and doing so could result in severe burns.
- When checking the brushcutter to make sure that it is okay before using it, check the area around the muffler and remove any wood chips or leaves which have attached themselves to the brushcutter. Note that failing to do so could cause the muffler to become overheated, and that this in turn could cause the brushcutter to catch on fire. Always make sure that the muffler is clean and free of wood chips, leaves, and other waste before use.
- Check the intake air cooling vent and the area around the cylinder cooling fins after every 25 hours of use for blockage, and remove any waste which has attached itself to the brushcutter. Note that it is necessary to remove the plug guard shown in Figure 20 in order to be able to view the upper part of the cylinder.

### IMPORTANT

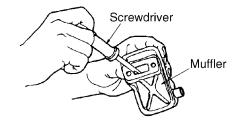
 If waste gets stuck and causes blockage around the intake air cooling vent or between the cylinder fins, it may cause the engine to overheat, and that in turn may cause mechanical failure on the part of the brushcutter.



Intake air cooling vent (back)

#### ■ PROCEDURES TO BE PERFORMED AFTER EVERY 100 HOURS OF USE

1. Remove the muffler, insert a screwdriver into the vent, and wipe away any carbon buildup. Wipe away any carbon buildup on the muffler exhaust vent at the same time.



- 2. Tighten all screws, bolts, and fittings.
- Check to see if any oil or grease has worked its way in between the clutch lining and drum, and if it has wipe it away using oil-free, lead-free gasoline.

## Storage

• Aged fuel is one of major causes of engine starting failure. Before storing the unit, empty the fuel tank and run the engine until it uses all the fuel left in the fuel line and the carburetor. Store the unit indoor taking necessary measures for rust prevention.

# Specifications

| ■ BC2300DL   |
|--|
| Overall size(LxWxH)  |
| Dry weight w/o acc 9.5(lbs) / 4.75(kg)                           |
| Engine Type Air-cooled 2-stroke gasoline                         |
| Model ······ Zenoah G23L   |
| Displacement 22.5(cc)  |
| Max. output ······ 1.0(HP)at 7500rpm                             |
| Fuel ······ Mixture(Gasoline 32:Oil 1)                           |
| Carburetor Walbro Diaphragm type                                 |
| Spark plugChampion RCJ6Y   |
| Fuel tank capacity 20.5(fl.oz) / 0.6( $\ell$ )                   |
| Transmission Centrifugal clutch, Rigid driveshaft                |
| Reduction ratio 1.357  |
| Cutting head rotating direction Counter-clockwise(Operator view) |
| Standard Accessories   |
| 4 in. 2-line Head ······ 1 pc.                                   |
| Shoulder Strap1 pc.  |
| Goggle ······· 1 pc.   |
| Tool Kit 1 pc.   |

### BC2600DL

| Overall size(LxWxH)  | mm)   |
|--|-------|
| Dry weight w/o acc   |       |
| Engine Type Air-cooled 2-stroke gas                          | ( U/  |
| Model ······· Zenoah (                                       |       |
| Displacement   |       |
| Max. output ··································               | · · · |
| Fuel Mixture(Gasoline 32:0                                   |       |
| Carburetor   |       |
| Spark plug Champion RC                                       |       |
| Fuel tank capacity   |       |
| Transmission Centrifugal clutch, Rigid drive                 |       |
| Reduction ratio  |       |
| Cutting head rotating direction Counter-clockwise(Operator ) |       |
| Standard Accessories   | new)  |
| 4 in. 2-line Head ······                                     | 1 nc  |
| Shoulder Strap   |       |
| Goggle   |       |
| Tool Kit   | 1 pc. |
|  | i pc. |

Specifications are subject to change without notice.

# Specifications

| ■ BC3400DL   |
|--|
| Overall size(LxWxH)  |
| Dry weight w/o acc 13.4(lbs) / 6.7(kg)                           |
| Engine Type Air-cooled 2-stroke gasoline                         |
| Model ······ Zenoah G34L   |
| Displacement 33.6(cc)  |
| Max. output ······ 1.6(HP)at 7000rpm                             |
| Fuel ······ Mixture(Gasoline 32:Oil 1)                           |
| Carburetor Walbro Diaphragm type                                 |
| Spark plug ······ Champion RCJ6Y                                 |
| Fuel tank capacity 25.0(fl.oz) / 0.7(ℓ)                          |
| Transmission Centrifugal clutch, Rigid driveshaft                |
| Reduction ratio 1.235  |
| Cutting head rotating direction Counter-clockwise(Operator view) |
| Standard Accessories   |
| 6 in. 2-line Head ······ 1 pc.                                   |
| Shoulder Strap 1 pc.   |
| Goggle1 pc.  |
| Tool Kit 1 pc.   |

### ■ BC4400DW

| Overall size(LxWxH)······ 67.   | 7x24.6x20.1(in) / 1720x625x510(mm)     |
|---------------------------------|--|
| Dry weight w/o acc.             | 16.0(lbs) / 8(kg)                      |
| Engine Type                     | Air-cooled 2-stroke gasoline           |
| Model ·····                     |  |
| Displacement                    |  |
| Max. output                     |  |
| Fuel                            |  |
| Carburetor                      |  |
| Spark plug                      |  |
| Fuel tank capacity              |  |
| Transmission                    | Centrifugal clutch, Rigid driveshaft   |
| Reduction ratio                 |  |
| Cutting head rotating direction | ····· Counter-clockwise(Operator view) |
| Standard Accessories            |  |
| 6 in. 2-line Head               | 1 pc.                                  |
| Shoulder Strap                  |  |
| Goggle                          | 1 pc.                                  |
| Tool Kit                        | 1 pc.                                  |
|                                 |  |

Specifications are subject to change without notice.

# BRUSHCUTTERS BC2300DL BC2600DL BC3400DL BC4400DW

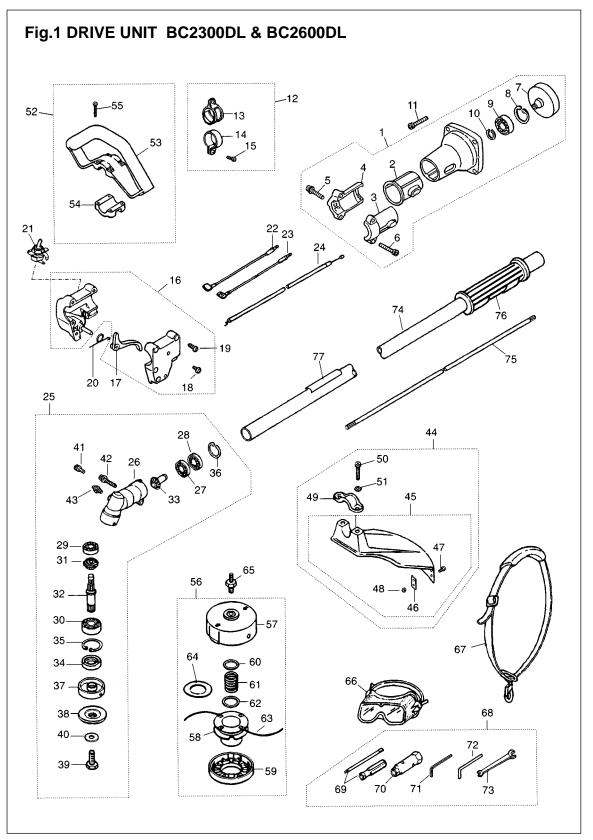
#### NOTE :

- 1. Use KOMATSU ZENOAH genuine parts as specified in the parts list for repair and/or replacement.
- 2. KOMATSU ZENOAH does not warrant the machines, which have been damaged by the use of any parts other than those specified by the company.
- When placing parts orders for repair and/or replacement, check if the model name and the serial number are applicable to those specified in the parts list, then use parts number described in the parts list.
- 4. The contents described in the parts list may change due to improvement.
- 5. The parts for the machine shall be supplied seven (7) years after the machine is discontinued. [It is possible that some specific parts may be subject to change of their delivery term and list price within the limit of ten (7) years after the machine is discontinued. It is also possible that some parts may be available even after the limit of seven (7) years.]

APPLICABLE SERIAL NUMBERS :

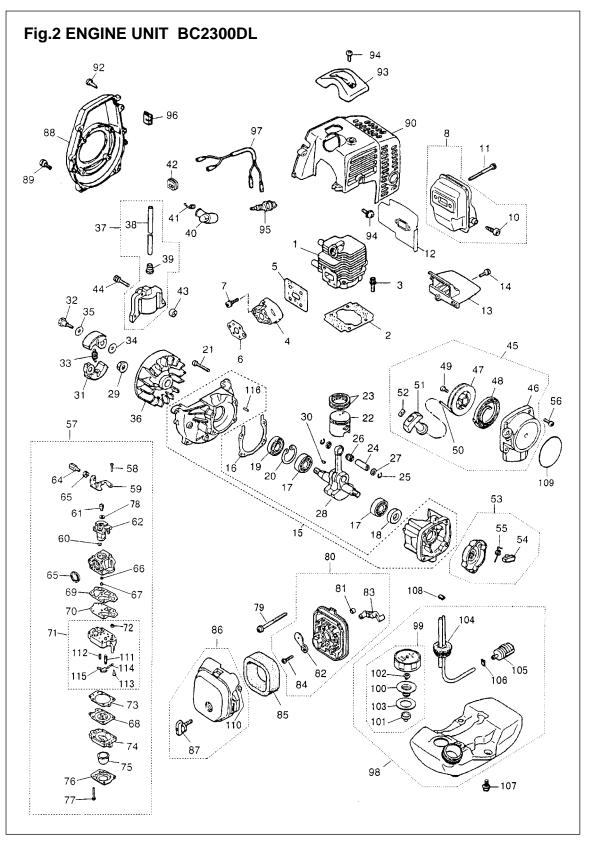
Oct.1999

| -        |                             |                           |
|----------|-----------------------------|---------------------------|
| BC2300DL | DRIVE UNIT 500000000 and up | ENGINE UNIT 990639 and up |
| BC2600DL | DRIVE UNIT 50000000 and up  | ENGINE UNIT 978729 and up |
| BC3400DL | DRIVE UNIT 100101 and up    | ENGINE UNIT 100101 and up |
| BC4400DW | DRIVE UNIT 100101 and up    | ENGINE UNIT 100101 and up |



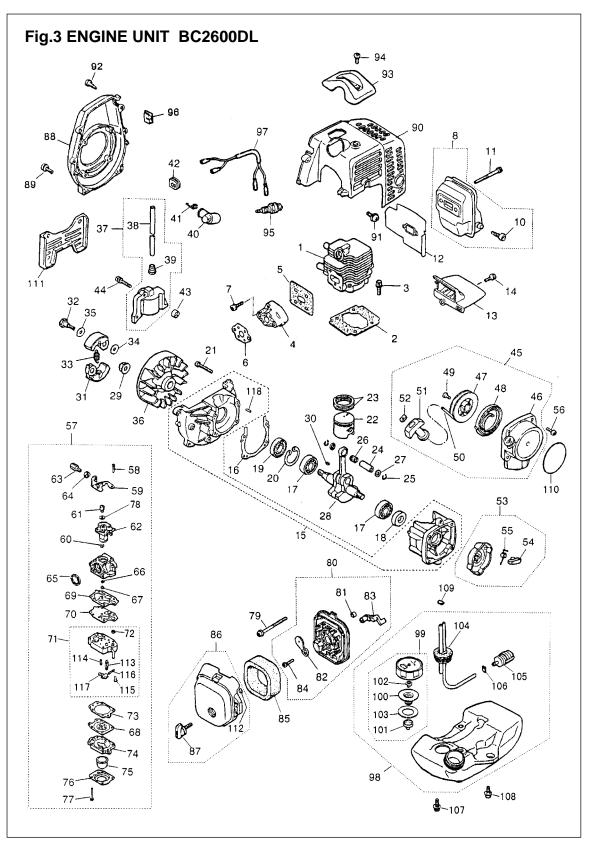
## Fig.1 DRIVE UNIT BC2300DL & BC2600DL

| Key#     | Description                      | Part Number              | Q'ty       | Key# | Description   | Part Number               | Q'ty |
|----------|----------------------------------|--------------------------|------------|------|---------------|---------------------------|------|
| 1        | HOUSING, ASS'Y                   | 6460-11002               | 1          | 61   | SPRING        | 6041-99161                | 1    |
| 2        | CUSHION                          | 6470-31230               | 1          | 62   | PLATE, small  | 3268-15170                | 1    |
| 3        | <ul> <li>BRACKET (A)</li> </ul>  | 6460-31210               | 1          | 63   | CORD          | 6460-15180                | 1    |
| 4        | <ul> <li>BRACKET (B)</li> </ul>  | 6460-31220               | 1          | 64   | SPACER        | 6460-15210                | 1    |
| 5        | • BOLT                           | 01252-30514              | 1          | 65   | SHAFT         | PTA008                    | 1    |
| 6        | • BOLT                           | 01252-30530              | 2          | 66   | GOGGLE        | 180773                    | 1    |
| 7        | <ul> <li>DRUM, clutch</li> </ul> | 6460-12111               | 1          | 67   | STRAP ASS'Y   | 160197                    | 1    |
| 8        | • SNAP, ring                     | 04065-02812              |            | 68   |               | 3550-91000                | 1    |
| 9        | BEARING                          | 06004-06001              | 1          | 69   | SCREWDRIVER   | 1030-91340                | 1    |
| 10       | • SNAP, ring                     | 04064-01210              | 1          | 70   | SOCKET        | 3239-91310                | 1    |
| 11       | BOLT<br>HANGER COMP.             | 6468-91150<br>6460-17100 | 4          | 71   | WRENCH<br>BAR | 09007-00425<br>3540-91110 | 1    |
| 13       | HANGER COMP.                     | 9366-17110               |            | 73   | SPANNER       | 3540-911120               | 1    |
| 14       | CLAMP                            | 6460-17120               |            | 74   | PIPE COMP.    | 180771BC                  | 1    |
| 15       | SCREW                            | 0263-90525               |            | 75   | SHAFT         | 3520-12212                |      |
| 16       | LEVER ASS'Y                      | 181124                   |            | 76   | GRIP          | 180770                    | 1    |
| 17       | THROTTLE LEVER                   | 181689                   | 1          | 77   | DECAL         | 181127                    | 1    |
| 18       | SCREW                            | 145569                   | 1          |      |               |                           |      |
| 19       | SCREW                            | 180974                   | 4          |      |               |                           |      |
| 20       | SPRING                           | 610314                   | 1          |      |               |                           |      |
| 21       | STOP SWITCH                      | 180252                   | 1          |      |               |                           |      |
| 22       | CORD, red                        | 180768                   | 1          |      |               |                           |      |
| 23       | CORD, black                      | 180769                   | 1          |      |               |                           |      |
| 24       | CABLE COMP.                      | 6502-82100               | 1          |      |               |                           |      |
| 25       | GEARCASE ASS'Y                   | 6460-13000               | 1          |      |               |                           |      |
| 26       | GEARCASE                         | 6460-13110               | 1          |      |               |                           |      |
| 27       | BEARING                          | 6460-13410               | 1          |      |               |                           |      |
| 28       | BEARING                          | 6460-13420               | 1          |      |               |                           |      |
| 29       | BEARING                          | 6460-13430               | 1          |      |               |                           |      |
| 30       | BEARING                          | 06001-06001              | 1          |      |               |                           |      |
| 31       | GEAR                             | 6460-13220               |            |      |               |                           |      |
| 32       | SHAFT                            | 6460-13210               | 1          |      |               |                           |      |
| 33       |                                  | 6460-13310               | 1          |      |               |                           |      |
| 34<br>35 | OIL SEAL<br>SNAP RING            | 6460-13140<br>6460-13340 |            |      |               |                           |      |
| 36       | SNAP RING                        | 6460-13340               |            |      |               |                           |      |
| 37       | HOLDER(A)                        | 6460-13240               |            |      |               |                           |      |
| 38       | HOLDER(B)                        | 6460-13250               |            |      |               |                           |      |
| 39       | BOLT                             | 6460-13290               |            |      |               |                           |      |
| 40       | WASHER                           | 6460-13370               | 1          |      |               |                           |      |
| 41       | BOLT                             | 01252-50512              | 1          |      |               |                           |      |
| 42       | BOLT                             | 01252-50525              | 1          |      |               |                           |      |
| 43       | FITTING, grease                  | 6460-13360               | 1          |      |               |                           |      |
| 44       | GUARD ASS'Y                      | 6460-24000               | 1          |      |               |                           |      |
| 45       | GUARD COMP.                      | 6460-24100               | 1          |      |               |                           |      |
| 46       | BLADE                            | 6041-24140               | 1          |      |               |                           |      |
| 47       | SCREW                            | 0263-30512               | 2          |      |               |                           |      |
| 48       | NUT                              | 3320-15310               | 2          |      |               |                           |      |
| 49       | CLAMP                            | 3541-24121               | 1          |      |               |                           |      |
| 50       | BOLT                             | 3540-24130               | 2          |      |               |                           |      |
| 51       |                                  | 0290-20615               | 2          |      |               |                           |      |
| 52       | HANDLE ASS'Y                     | 6462-14100               | 1          |      |               |                           |      |
| 53<br>54 | HANDLE<br>CLANP                  | 6462-14310<br>6462-14320 | 1          |      |               |                           |      |
| 54<br>55 | SCREW                            | 0263-90535               | 4          |      |               |                           |      |
| 55       | COM. TAP HEAD 4"                 | PT104                    | 4          |      |               |                           |      |
| 50       | COM. TAP HEAD 4<br>CASE          | 6460-15112               |            |      |               |                           |      |
| 58       | CORD HOLDER                      | 6460-15141               |            |      |               |                           |      |
| 59       | COVER                            | 6460-15131               |            |      |               |                           |      |
| 60       | PLATE, large                     | 3268-15150               | 1          |      |               |                           |      |
| 00       |                                  | 0200 10100               | _ <b>'</b> |      |               | 1                         | 1    |



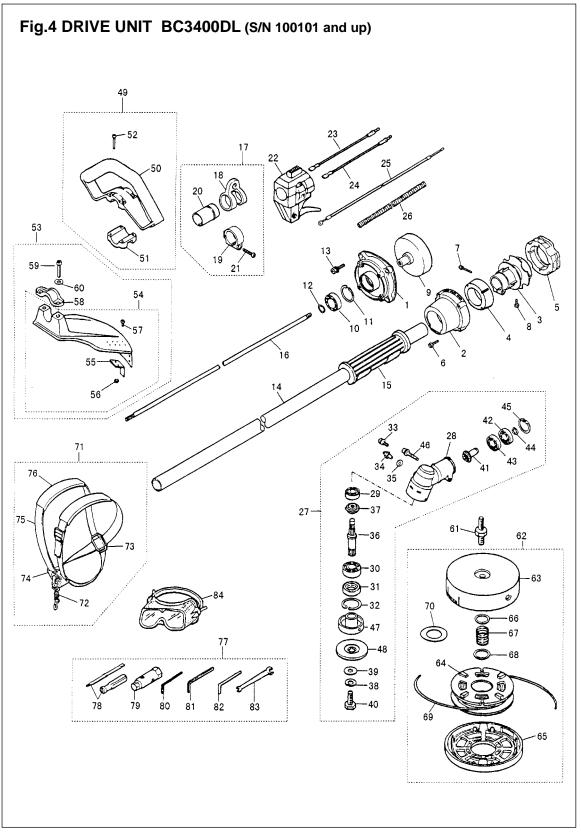
## Fig.2 ENGINE UNIT BC2300DL

| 1         CYLINDER         5580-12110         1         61         SWVEL         1881-1140           2         GASKET, Jasse         5500-1212         1         63         SCREW, adjuster         1918-91170           4         INSULATOR         5500-13121         1         65         RING         1881-81130           6         GASKET, insulator         5500-13121         1         65         RING         1751-81180           6         GASKET, carburetor         5500-13121         1         65         CNING         1751-811420           7         SCREW         0263-9020         2         67         JET         Score, LAND         3310-81220           9   | Key# | Description      | Part Number | Q'ty | Key# | Description  | Part Number | Q'ty |
|---|------|------------------|-------------|------|------|--------------|-------------|------|
| 3         BOLT         1850-12130         2         63         SCREW.adjuster         1918-8170           4         INSULATOR         5500-13162         1         66         NING         1818-81130           6         GASKET_insulator         5500-13121         1         66         NING         1751-811240           7         SCREW         0263-90520         2         67         JET         5500-81251           8         MUFFLER ASSY         5850-15100         1         68         DIAPHRAGM         3310-81220           9  | 1    |                  | 5580-12110  | 1    | 61   | SWIVEL       | 1881-81140  | 1    |
| 4         INSULATOR         5500-1312(2)         1         64         NUT.adjuster         171-81120           5         GASKET.carburetor         5500-1312(1)         1         66         O.RING         1751-81240           7         SCREW         0263-90520         2         67         JET         5500-81251           8         MUFFLER ASSY         5850-15100         1         68         GASKET.pump         1065-81410           9   |      |                  | 5500-12212  | 1    |      |              |             | 1    |
| 5         GASKET_insulator         5500-13121         1         66         O-RING         1751-81240           6         GASKET_carburetor         5500-13121         1         66         O-RING         1751-81240           7         SCREW         0263-90520         2         67         JET         5500-81251           8         MUFFLER ASSY         5850-15100         1         68         DJAPHRAGM         3310-81260           9   |      | -                | 1850-12130  |      | 63   |              | 1918-81170  | 1    |
| 6         GASKET.carburetor         5500-13131         1         66         O-RING         171-31240           8         MUFFLER ASSY         5850-15100         1         68         DIAPHRAGM         3310-81260           9  |      |                  |             |      | -    | · ·          |             | 1    |
| 7         SCREW         0263-90520         2         67         JET         5500-61251           8         MUFFLER ASSY         5850-15100         1         68         DIAPHRAGM         3310-61260           9         -         -         69         GASKET,pump         1065-61420           10         ARRESTER         1601-15120         1         70         DIAPHRAGM,pump         1065-61420           12         GASKET,miffler         5910-15221         1         72         SCREN         1850-81470           14         SCREW         0263-90416         1         74         BODY,purge         1850-81470           15         CRANKCASE COMP.         5500-21140         1         75         PUMP,priming         1751-1510           16         GASKET,case         5500-21141         1         76         COVER,pump         1850-81420           18         OIL SEAL         2169-21210         1         78         WASHER         5500-81420           19         OIL SEAL         1850-21220         1         79         SCREW         0263-90560           20         SNAP RING         04065-0212         1         80         BODY ASSY         5500-82102  |      |                  |             |      |      |              |             | 1    |
| 8         MUFFLER ASSY         5850-15100         1         68         DIAPHRAGM         3310-61260           9         —         –         –         69         GASKET,pump         1065-81420           11         BOLT         01252-30550         2         71         BODY ASSY         1850-81420           12         GASKET,muffler         5910-15211         1         72         SCREN         3306-81380           13         PLATE,muffler         5500-15220         1         73         GASKET,cliphragm         1850-81490           14         SCREW         0263-90416         1         76         COVER,pump         1850-81490           15         CRANKCASE COMP.         5500-21100         1         76         COVER,pump         1850-81520           17         BEARING         06030-06001         2         77         SCREW         0263-90560           20         SNAP RING         04065-02812         1         80         BODY ASSY         5500-82102           21         SCREW         0125-30530         4         81         SLEVER,choke         5500-82140           22         PLATE,choke         5500-82171         1         82         SLEVER,choke         5500   |      | -                |             |      |      |              |             | 1    |
| 9   | 1    |                  |             |      |      |              |             | 1    |
| 10         ARRESTER         1601-15120         1         70         DIAPHRACM.pump         1065-61420           11         BOLT         01252-30550         2         71         BODY ASSY         1850-81450           13         PLATE.muffler         5910-15211         1         72         SCREEN         3306-81380           13         PLATE.muffler         5500-15220         1         73         GASKET.disphragm         1850-81490           14         SCREW         0263-90416         1         74         BODY.purge         1850-81420           16         GASKET.case         5500-21100         1         75         PUMP.priming         1751-81510           16         GASKET.case         5500-21100         1         76         COVER.pump         1850-81520           17         BEARING         0603-06001         2         77         SCREW         0263-90560           20         SNAP RING         04065-02812         1         80         BODY ASSY         5500-82102           21         SCREW         0125-30530         4         81         SLEVEV         1970-82190           22         PISTON         5600-41210         2         83         LEVEV.choke <t< td=""><td></td><td>MUFFLER ASS'Y</td><td>5850-15100</td><td></td><td></td><td></td><td></td><td></td></t<> |      | MUFFLER ASS'Y    | 5850-15100  |      |      |              |             |      |
| 11         BOLT         01252-30550         2         71         BODY ASSY         1850-81450           12         GASKET,muffler         5910-15210         1         72         SCREEN         3306-81380           13         PLATE,muffler         5500-15220         1         74         BODY,purge         1850-81490           14         SCREW         0263-90416         1         74         BODY,purge         1850-81490           15         GRANKCASE COMP.         5500-21100         1         75         BCVR.pump         1850-81520           17         BEARING         06030-06001         2         77         SCREW         0263-90560           18         OLL SEAL         2169-2120         1         78         SCREW         0263-90560           20         SNAP RING         04065-02812         1         80         BODY ASSY         5500-82140           21         PISTON         5600-41111         1         82         EVER_choke         5500-82171           25         SNAP RING         1260-41320         2         85         ELEMENT         5500-82171           26         BEARING         1140-41300         1         84         COVER ASSY         5600-82202<   |      |                  | 4004 45400  |      |      |              |             | 1    |
| 12         GASKET,muffler         5910-15211         1         72         SCREEN         3306-81380           13         PLATE,muffler         5500-1120         1         73         GASKET,diaphragm         1850-81470           14         SCREW         0283-90416         1         74         BDDY,purge         1850-81520           15         GASKET,case         5500-21140         1         75         PUMP,pirming         1751-81510           16         GASKET,case         5500-21120         1         78         WASHER         5500-81160           19         OIL SEAL         1850-21220         1         78         WASHER         5500-82140           21         SCREW         01252-30530         4         81         BCEVE         1970-82190           22         PISTON         5600-41111         1         82         PLATE,choke         5500-82140           23         RING         1101-41310         2         83         ELEVER,choke         5500-82171           24         PIN         1101-41340         2         87         KNOB         5500-82140           25         SNAP RING         1260-41320         2         85         ELEVER,choke         5500-8204 </td <td></td> <td></td> <td></td> <td></td> <td></td> <td></td> <td></td> <td>1</td>                     |      |                  |             |      |      |              |             | 1    |
| 13         PLATE_muffler         5500-15220         1         73         GASKET_diaphragm         1850-81470           14         SCREW         0263-90416         1         74         BODY,purge         1850-81470           15         CRANKCASE COMP.         5500-21100         1         75         COVER,pump         1850-81520           17         BEARING         06030-06001         2         77         SCREW         1850-81520           18         OIL SEAL         2169-21210         1         78         WASHER         5500-81160           19         OIL SEAL         1850-21220         1         79         SCREW         0263-90560           20         SNAP RING         04065-02812         1         80         BODY ASSY         5500-82140           21         SCREW         01252-30530         4         81         SLEEVE         1970-82190           22         PISTON         5600-41111         182         BODY ASSY         5500-82140           24         PIN         1101-41310         1         84         SCREW         2630-33610           25         SNAP RING         1260-41320         2         85         ELEMENT         5500-82201   | 1 1  | -                |             |      |      |              |             | 1    |
| 14         SCREW         0263-90416         1         74         BODY,purge         1850-81490           15         CRANKCASE COMP.         5500-21100         1         75         PUMP.priming         1751-81510           16         GASKET,case         5500-21141         1         76         COVER,pump         1850-81520           17         BEARING         06030-06001         2         77         SCREW         1850-81530           18         OIL SEAL         2169-21210         1         79         SCREW         0263-90560           20         SNAP RING         04065-02812         1         80         BODY ASSY         5500-82131           21         SCREW         01252-30530         4         81         SLEVE         1970-82190           22         PISTON         5600-41111         1         82         SCREW         2630-33610           23         RING         1101-41310         1         84         SCREW         2630-33610           24         PIN         1101-41340         2         87         KNOB         5500-82121           26         BEARING         140-41330         1         86         COVER ASS'Y         5600-82202  |      |                  |             |      |      |              |             |      |
| 15         CRANKCASE COMP.         5500-21140         1         75         PUMP.priming         1751-81510           16         GASKET,case         5500-21141         1         76         COVER,pump         1850-81520           17         BEARING         06030-06001         2         77         SCREW         1850-81530           18         OIL SEAL         1650-2120         1         79         SCREW         0263-90560           20         SNAP RING         0465-02812         1         80         BODV ASSY         5500-82131           21         SCREW         01252-30530         4         81         SLEEVE         1970-82190           22         PISTON         5600-41111         1         82         PLATE,choke         5500-82131           23         RING         1100-41210         2         85         ELEMENT         5600-82121           24         PIN         1101-41330         1         86         COVER ASSY         5600-82221           25         SNAP RING         1260-43230         1         89         SCREW         0263-90520           27         WASHER         1100-43240         1         90         COVER,engine         5500-32112 <td>1</td> <td></td> <td></td> <td></td> <td></td> <td></td> <td></td> <td></td>                                      | 1    |                  |             |      |      |              |             |      |
| 16         GASKET,case         5500-21141         1         76         COVER,pump         1850-81520           17         BEARING         06030-06001         2         77         SCREW         1850-81530           18         OIL SEAL         2169-21210         1         78         WASHER         5500-81160           20         SNAP RING         04065-02812         1         80         BODY ASSY         5500-82102           21         SCREW         01252-30530         4         81         SLEVE,choke         5500-82102           22         PISTON         5600-41111         1         82         PLATE,choke         5500-82140           23         RING         1100-41210         2         83         LEVER,choke         5500-82140           24         PIN         1101-41300         2         85         ELEMENT         5500-82202           27         WASHER         1101-41340         2         87         KNOB         5501-32111           26         BEARING         140-41330         1         88         COVER,fan         5501-3211           29         NUT         1650-43230         1         89         SCREW         1850-32160   |      |                  |             |      |      |              |             |      |
| 17         BEARING         06030-06001         2         77         SCREW         1850-81530           18         OIL SEAL         1850-21220         1         78         WASHER         5500-81160           20         SNAP RING         04065-02812         1         80         BODY ASSY         5500-82102           21         SCREW         01252-30530         4         81         SLEEVE         1970-82190           22         PISTON         5600-41111         1         82         PLATE,choke         5500-82131           23         RING         1100-41310         1         84         SCREW         2630-33610           24         PIN         1101-41340         2         85         ELEMENT         5500-82121           26         SNAP RING         1260-41320         1         88         COVER,ASS'Y         5600-82202           27         WASHER         1101-41340         2         87         KNOB         5500-82211           29         NUT         1060-43230         1         89         SCREW         0263-90520           30         KEY         1000-43240         1         90         COVER,engine         5580-32112           31 <td></td> <td></td> <td></td> <td></td> <td></td> <td></td> <td></td> <td></td>   |      |                  |             |      |      |              |             |      |
| 18         OIL SEAL         2169-21210         1         78         WASHER         5500-81160           19         OIL SEAL         1850-21220         1         79         SCREW         0263-90560           20         SNAP RING         04065-02812         1         80         BODY ASSY         5500-82102           21         SCREW         01252-30530         4         81         SLEEVE         1970-82190           22         PISTON         5600-41111         1         82         PLATE.choke         5500-82131           23         RING         1100-41210         2         83         LEVER.choke         5500-82171           26         BEARING         1140-41330         1         86         COVER ASS'Y         5600-8202           27         WASHER         1101-41340         2         87         KNOB         5500-3201           28         CANKSHAFT COMP.         1550-42001         1         88         COVER.fan         5501-32112           30         KEY         1000-43240         1         90         COVER.engine         5580-3212           31         SHOE,clutch         1140-51230         2         94         SCREW         1850-32160   | 1    | -                |             |      |      |              |             | 4    |
| 19         OIL SEAL         1850-21220         1         79         SCREW         0263-90560           20         SNAP RING         04065-02812         1         80         BODY ASS'Y         5500-82102           21         SCREW         01252-30530         4         81         SLEEVE         1970-82190           22         PISTON         5600-41111         1         82         PLATE,choke         5500-82140           23         RING         1100-41210         2         83         LEVER,choke         5500-82171           24         PIN         1101-41300         1         84         SCREW         2630-33610           25         SNAP RING         1260-41320         2         85         ELEMENT         5500-82121           26         BEARING         1140-41330         1         86         COVER,ASS'Y         5600-82221           27         WASHER         1000-43240         1         90         COVER,engine         5580-32112           28         CREW         1140-51210         2         91         SCREW         1850-32160           29         SCREW         1900-72121         1         93         GUARD,plug         5500-32121  |      |                  |             |      |      |              |             | 1    |
| 20         SNAP RING         04065-02812         1         80         BODY ASS'Y         5500-82102           21         SCREW         01252-30530         4         81         SLEEVE         1970-82190           22         PISTON         5600-41111         1         82         PLATE,choke         5500-82131           23         RING         1100-41210         2         83         LEVER,choke         5500-82140           24         PIN         1101-41300         1         84         SCREW         2800-33610           25         SNAP RING         1260-41320         2         85         ELEMENT         5500-82121           26         BEARING         1140-41330         1         86         COVER ASS'Y         5600-82202           27         WASHER         1010-43240         1         80         COVER,fan         5501-3112           29         NUT         1650-43230         1         89         SCREW         1263-932160           32         SCREW         1140-51250         2         92         SCREW         1900-31410           33         SPRING         1970-51241         2         95         SPARVELUG         5602-73110 <td< td=""><td></td><td></td><td></td><td></td><td>-</td><td></td><td></td><td>2</td></td<>   |      |                  |             |      | -    |              |             | 2    |
| 21         SCREW         01252-30530         4         81         SLEEVE         1970-82190           22         PISTON         5600-41111         1         82         PLATE,choke         5500-82140           23         RING         1100-41210         2         83         LEVER,choke         5500-82140           24         PIN         1101-41310         1         84         SCREW         2630-33610           25         SNAP RING         1260-41320         2         85         ELEMENT         5500-82171           26         BEARING         1140-41330         1         86         COVER ASSY         5600-82202           27         WASHER         1101-41340         2         87         KNOB         5500-32210           29         NUT         1650-43230         1         89         SCREW         0263-90520           30         KEY         1000-43240         1         90         COVER,engine         5580-32112           31         SHOE,clutch         1140-51230         2         92         SCREW         1850-32160           32         SCREW         1970-51221         1         93         GUARD,plug         5500-322160           32<   |      |                  |             |      |      |              |             | 1    |
| 22         PISTON         5600-41111         1         82         PLATE,choke         5500-82131           23         RING         1100-41210         2         83         LEVER,choke         5500-82140           24         PIN         1110-41130         1         84         SCREW         2630-33610           25         SNAP RING         1260-41320         2         85         ELEMENT         5500-82171           26         BEARING         1140-41330         1         86         COVER ASSY         5600-82202           27         WASHER         1110-41340         2         87         KNOB         5500-82111           28         CRANKSHAFT COMP.         5500-42001         1         88         COVER,engine         5580-32112           30         KEY         1000-43240         1         90         COVER,engine         5580-32112           31         SHOE,clutch         1140-51250         2         92         SCREW         1900-31410           33         SPRING         1970-51221         1         93         GUARD,plug         5500-73210           36         ROTOR         5501-7110         1         97         CORD COMP.         5501-73201   | 1 1  |                  |             |      |      |              |             | 2    |
| 23         RING         1100-41210         2         83         LEVER,choke         5500-82140           24         PIN         1101-41310         1         84         SCREW         2630-33610           25         SNAP RING         1260-41320         2         85         ELEMENT         5500-82171           26         BEARING         1140-41330         1         86         COVER ASS'Y         5600-82202           27         WASHER         1101-41340         2         87         KNOB         5500-82211           28         CRANKSHAFT COMP.         5500-42001         1         88         COVER,fan         5501-31111           29         NUT         1650-43230         1         89         SCREW         0263-90520           30         KEY         1000-43240         1         90         COVER,engine         5580-32112           31         SHOE,clutch         1140-51250         2         92         SCREW         1900-31410           32         SCREW         1970-51221         1         93         GUARD,plug         5600-73210           34         WASHER         1970-51221         1         98         TANK ASS'Y         5600-85200   |      |                  |             |      |      |              |             | 1    |
| 24         PIN         1101-41310         1         84         SCREW         2630-33610           25         SNAP RING         1260-41320         2         85         ELEMENT         5500-82171           26         BEARING         1140-41300         1         86         COVER ASS'Y         5600-82202           27         WASHER         1101-41340         2         87         KNOB         5500-82221           28         CRANKSHAFT COMP.         5500-42001         1         88         COVER,fan         5501-31111           29         NUT         1650-43230         1         89         SCREW         0263-90520           30         KEY         1000-43240         1         90         COVER,engine         5580-32112           31         SHOE,clutch         1140-51250         2         92         SCREW         1850-32160           32         SCREW         1140-51230         2         94         SCREW         0263-90514           33         SPRING         1970-51221         1         93         GUARD,plug         5500-32210           34         WASHER         1140-51230         2         94         SCREW         0263-90514  |      |                  |             |      |      |              |             | 1    |
| 25         SNAP RING         1260-41320         2         85         ELEMENT         5500-82171           26         BEARING         1140-41330         1         86         COVER ASS'Y         5600-82202           27         WASHER         1101-41340         2         87         KNOB         5500-82221           28         CRANKSHAFT COMP.         5500-42001         1         88         COVER,fan         5501-31111           29         NUT         1650-43230         1         89         SCREW         0263-90520           30         KEY         1000-43240         1         90         COVER,engine         5580-32112           31         SHOE,clutch         1140-51250         2         91         SCREW         1900-31410           32         SCREW         1140-51230         2         94         SCREW         0263-90514           35         WASHER         1970-51241         2         95         SPARKPLUG         5602-73110           36         ROTOR         5501-71201         1         97         CORD COMP.         5501-3201           37         COIL ASS'Y         5500-72130         1         97         CAP         560-85240  | 1    |                  |             |      |      |              |             | 1    |
| 26         BEARING         1140-41330         1         86         COVER ASS'Y         5600-82202           27         WASHER         1101-41340         2         87         KNOB         5500-82221           28         CRANKSHAFT COMP.         5500-42001         1         88         COVER,fan         5501-31111           29         NUT         1650-43230         1         89         SCREW         0263-90520           30         KEY         1000-43240         1         90         COVER,engine         5580-32112           31         SHOE,clutch         1140-51120         2         92         SCREW         1900-31410           32         SCREW         140-51230         2         94         SCREW         0263-90514           33         SPRING         1970-51221         1         93         GUARD,plug         5500-32210           34         WASHER         1140-51230         2         94         SCREW         0263-90514           35         WASHER         1970-51241         2         95         SPARKPLUG         5602-73110           36         ROTOR         5501-71201         1         97         CORD COMP.         5501-73201   | 25   | SNAP RING        |             | 2    | 85   |              |             | 1    |
| 28         CRANKSHAFT COMP.         5500-42001         1         88         COVER,fan         5501-31111           29         NUT         1650-43230         1         89         SCREW         0263-90520           30         KEY         1000-43240         1         90         COVER,engine         5580-32112           31         SHOE,clutch         1140-51250         2         92         SCREW         1900-31410           32         SCREW         1140-51250         2         92         SCREW         1900-31410           34         WASHER         1140-51230         2         94         SCREW         0263-90514           35         WASHER         1970-51241         2         95         SPARKPLUG         5602-73100           36         ROTOR         5501-7110         1         97         CORD         5500-73201           38         CORD         5500-7120         1         98         TANK ASS'Y         5501-85004           39         CAP         2616-71320         1         99         CAP ASS'Y         5601-85230           41         SPRING         1900-72130         1         102         VALVE         5600-85240           42   |      |                  |             | 1    |      |              |             | 1    |
| 29         NUT         1650-43230         1         89         SCREW         0263-90520           30         KEY         1000-43240         1         90         COVER,engine         5580-32112           31         SHOE,clutch         1140-51111         2         91         SCREW         1850-32112           32         SCREW         1140-51250         2         92         SCREW         1900-31410           33         SPRING         1970-51221         1         93         GUARD,plug         5500-32210           34         WASHER         1140-51230         2         94         SCREW         0263-90514           35         WASHER         1970-51241         2         95         SPARKPLUG         5602-73110           36         ROTOR         5501-71120         1         97         CORD COMP.         5501-73201           38         CAP         2616-71320         1         98         TANK ASS'Y         5601-85230           40         CAP         1900-72110         1         101         CAP ASS'Y         5601-85230           41         SPRING         1900-72120         1         101         CAP         5500-85200           43  | 1    |                  |             | 2    |      |              |             | 1    |
| 29         NUT         1650-43230         1         89         SCREW         0263-90520           30         KEY         1000-43240         1         90         COVER,engine         5580-32112           31         SHOE,clutch         1140-51111         2         91         SCREW         1850-32112           32         SCREW         1140-51250         2         92         SCREW         1900-31410           33         SPRING         1970-51221         1         93         GUARD,plug         5500-32210           34         WASHER         1140-51230         2         94         SCREW         0263-90514           35         WASHER         1970-51241         2         95         SPARKPLUG         5602-73110           36         ROTOR         5501-71120         1         97         CORD COMP.         5501-73201           38         CAP         2616-71320         1         98         TANK ASS'Y         5601-85230           40         CAP         1900-72110         1         101         CAP ASS'Y         5601-85230           41         SPRING         1900-72120         1         101         CAP         5500-85200           43  | 28   | CRANKSHAFT COMP. | 5500-42001  | 1    | 88   | COVER,fan    | 5501-31111  | 1    |
| 31         SHOE,clutch         1140-51111         2         91         SCREW         1850-32160           32         SCREW         1140-51250         2         92         SCREW         1900-31410           33         SPRING         1970-51221         1         93         GUARD,plug         5500-32210           34         WASHER         1140-51230         2         94         SCREW         0263-90514           35         WASHER         1970-51241         2         95         SPARKPLUG         5602-73110           36         ROTOR         5501-71110         1         96         GROMMET         1852-72121           37         COIL ASS'Y         5501-71201         1         97         CORD COMP.         5501-73201           38         CAP         2616-71320         1         98         TANK ASS'Y         5500-85200           40         CAP         1900-72120         1         101         CAP ASS'Y         5601-85230           41         SPRING         1900-72130         1         102         VALVE         5600-85250           43         SPACER         1260-71261         2         103         PACKING         5500-85400           4   | 29   |                  | 1650-43230  | 1    | 89   | SCREW        | 0263-90520  | 4    |
| 32         SCREW         1140-51250         2         92         SCREW         1900-31410           33         SPRING         1970-51221         1         93         GUARD,plug         5500-32210           34         WASHER         1140-51230         2         94         SCREW         0263-90514           35         WASHER         1970-51241         2         95         SPARKPLUG         5602-73110           36         ROTOR         5501-71100         1         96         GROMMET         1852-72121           37         COIL ASS'Y         5501-71201         1         97         CORD COMP.         5501-73201           38         CORD         5500-71220         1         98         TANK ASS'Y         5500-85004           40         CAP         2616-71320         1         99         CAP ASS'Y         5601-85230           41         SPRING         1900-72130         1         102         VALVE         5600-85240           42         GROMMET         5500-72130         1         102         VALVE         5600-85250           43         SPACER         1260-71261         2         104         PIPE COMP.         5500-85300           4   | 30   | KEY              | 1000-43240  | 1    | 90   | COVER,engine | 5580-32112  | 1    |
| 33         SPRING         1970-51221         1         93         GUARD,plug         5500-32210           34         WASHER         1140-51230         2         94         SCREW         0263-90514           35         WASHER         1970-51241         2         95         SPARKPLUG         5602-73110           36         ROTOR         5501-71101         1         96         GROMMET         1852-72121           37         COIL ASS'Y         5501-71201         1         97         CORD COMP.         5501-73201           38         CORD         5500-71220         1         98         TANK ASS'Y         5601-85200           40         CAP         1900-72111         1         100         HOLDER         5601-85230           41         SPRING         1900-72120         1         101         CAP,holder         5600-85240           42         GROMMET         5500-75100         1         102         VALVE         5600-85250           43         SPACER         1260-71261         2         103         PACKING         5500-85400           44         BOLT         3310-72150         2         104         PIPE COMP.         5500-85400  | 31   | SHOE, clutch     | 1140-51111  | 2    | 91   | SCREW        | 1850-32160  | 1    |
| 34         WASHER         1140-51230         2         94         SCREW         0263-90514           35         WASHER         1970-51241         2         95         SPARKPLUG         5602-73110           36         ROTOR         5501-71101         1         96         GROMMET         1852-72121           37         COIL ASS'Y         5501-71201         1         97         CORD COMP.         5501-73201           38         CARD         5500-71220         1         98         TANK ASS'Y         5500-85004           39         CAP         2616-71320         1         99         CAP ASS'Y         5601-85230           40         CAP         1900-72111         1         100         HOLDER         5600-85240           42         GROMMET         5500-71203         1         102         VALVE         5600-85220           43         SPACER         1260-71261         2         103         PACKING         5500-85300           45         RECOIL ASS'Y         5500-75100         1         105         FILTER ASS'Y         5500-85400           46         CASE COMP.         5500-75100         1         105         FILTER ASS'Y         5500-85400  | 32   | SCREW            | 1140-51250  | 2    | 92   | SCREW        | 1900-31410  | 2    |
| 35         WASHER         1970-51241         2         95         SPARKPLUG         5602-73110           36         ROTOR         5501-71100         1         96         GROMMET         1852-72121           37         COIL ASS'Y         5501-71201         1         97         CORD COMP.         5501-73201           38         CORD         5500-71220         1         98         TANK ASS'Y         5500-85004           39         CAP         2616-71320         1         99         CAP ASS'Y         5601-85230           40         CAP         1900-72110         1         100         HOLDER         5601-85230           41         SPRING         1900-72120         1         101         CAP,holder         5600-85240           42         GROMMET         5500-72130         1         102         VALVE         5600-85250           43         SPACER         1260-71261         2         104         PIPE COMP.         5500-85300           45         RECOIL ASS'Y         5500-75100         1         105         FILTER ASS'Y         5500-85400           46         CASE COMP.         5500-75100         1         107         SCREW         5500-8510   | 33   | SPRING           | 1970-51221  |      | 93   | GUARD,plug   | 5500-32210  | 1    |
| 36         ROTOR         5501-71110         1         96         GROMMET         1852-72121           37         COIL ASS'Y         5501-71201         1         97         CORD COMP.         5501-73201           38         CORD         5500-71220         1         98         TANK ASS'Y         5500-85004           39         CAP         2616-71320         1         99         CAP ASS'Y         5601-85200           40         CAP         1900-72110         1         100         HOLDER         5601-85200           41         SPRING         1900-72120         1         101         CAP,holder         5600-85240           42         GROMMET         5500-72130         1         102         VALVE         5600-85220           43         SPACER         1260-71261         2         103         PACKING         5500-85200           44         BOLT         3310-72150         2         104         PIPE COMP.         5500-85400           46         CASE COMP.         5500-75100         1         106         CLIP         1260-88460           47         REEL         1850-75120         1         107         SCREW         5500-85510           4   | 34   | WASHER           | 1140-51230  |      | 94   | SCREW        | 0263-90514  | 1    |
| 37         COIL ASS'Y         5501-71201         1         97         CORD COMP.         5501-73201           38         CORD         5500-71220         1         98         TANK ASS'Y         5500-85004           39         CAP         2616-71320         1         99         CAP ASS'Y         5601-85200           40         CAP         1900-72111         1         100         HOLDER         5601-85230           41         SPRING         1900-72120         1         101         CAP,holder         5600-85240           42         GROMMET         5500-72130         1         102         VALVE         5600-85250           43         SPACER         1260-71261         2         103         PACKING         5500-85300           45         RECOIL ASS'Y         5500-75100         1         105         FILTER ASS'Y         5500-85400           46         CASE COMP.         5500-75100         1         106         CLIP         1260-86460           47         REEL         1850-75120         1         107         SCREW         5501-91122           50         ROPE         1850-75160         1         108         CLIP         1950-86120  | 1 1  |                  | 1970-51241  | 2    | 95   | SPARKPLUG    | 5602-73110  | 1    |
| 38         CORD         5500-71220         1         98         TANK ASS'Y         5500-85004           39         CAP         2616-71320         1         99         CAP ASS'Y         5601-85200           40         CAP         1900-72111         1         100         HOLDER         5601-85230           41         SPRING         1900-72120         1         101         CAP,holder         5600-85240           42         GROMMET         5500-72130         1         102         VALVE         5600-85250           43         SPACER         1260-71261         2         103         PACKING         5500-85300           45         RECOIL ASS'Y         5500-75100         1         105         FILTER ASS'Y         5500-85400           46         CASE COMP.         5500-75110         1         106         CLIP         1260-85460           47         REEL         1850-75120         1         107         SCREW         5500-8510           48         SPRING,spiral         1850-75130         1         108         CLIP         1950-86120           49         SCREW         1850-75160         1         110         RING         5500-82230  |      |                  | 5501-71110  |      |      |              | 1852-72121  | 1    |
| 39         CAP         2616-71320         1         99         CAP ASS'Y         5601-85200           40         CAP         1900-72111         1         100         HOLDER         5601-85230           41         SPRING         1900-72120         1         101         CAP,holder         5600-85240           42         GROMMET         5500-72130         1         102         VALVE         5600-85220           43         SPACER         1260-71261         2         103         PACKING         5500-85200           44         BOLT         3310-72150         2         104         PIPE COMP.         5500-85400           46         CASE COMP.         5500-75100         1         105         FILTER ASS'Y         5500-85400           46         CASE COMP.         5500-75100         1         106         CLIP         1260-85460           47         REEL         1850-75120         1         107         SCREW         5500-8510           48         SPRING,spiral         1850-75130         1         108         CLIP         1950-86120           49         SCREW         1850-75151         1         109         LABEL         5501-91122  |      |                  | 5501-71201  |      | 97   |              | 5501-73201  | 1    |
| 40CAP1900-721111100HOLDER5601-8523041SPRING1900-721201101CAP,holder5600-8524042GROMMET5500-721301102VALVE5600-8525043SPACER1260-712612103PACKING5500-8522044BOLT3310-721502104PIPE COMP.5500-8530045RECOIL ASS'Y5500-751001105FILTER ASS'Y5500-8540046CASE COMP.5500-751101106CLIP1260-8546047REEL1850-751201107SCREW5500-8551048SPRING,spiral1850-751301108CLIP1950-8612049SCREW1850-751511109LABEL5501-9112250ROPE1850-751701110RING5500-8223051KNOB1140-753201111VALVE3356-8131052PLATE,stopper5500-751701112SPRING1850-8122053PULLEY ASS'Y1850-752011113SCREW1850-8122054RATCHET1850-752301115LEVER3310-8123056SCREW0263-904164116PIN2629-2113057CARBURETOR ASS'Y5501-810001158SCREW1752-811102   |      |                  |             |      |      |              |             | 1    |
| 41SPRING1900-721201101CAP,holder5600-8524042GROMMET5500-721301102VALVE5600-8525043SPACER1260-712612103PACKING5500-8522044BOLT3310-721502104PIPE COMP.5500-8530045RECOIL ASS'Y5500-751001105FILTER ASS'Y5500-8540046CASE COMP.5500-751101106CLIP1260-8546047REEL1850-751201107SCREW5500-8551048SPRING,spiral1850-751301108CLIP1950-8612049SCREW1850-751511109LABEL5501-9112250ROPE1850-751601110RING5500-8223051KNOB1140-753201111VALVE3356-8131052PLATE,stopper5500-751701112SPRING1850-8122054RATCHET1850-752211113SCREW1850-8122054RATCHET1850-752301115LEVER3310-8123056SCREW0263-904164116PIN2629-2113057CARBURETOR ASS'Y5501-810001116PIN2629-21130  |      |                  |             |      |      |              |             | 1    |
| 42GROMMET5500-721301102VALVE5600-8525043SPACER1260-712612103PACKING5500-8522044BOLT3310-721502104PIPE COMP.5500-8530045RECOIL ASS'Y5500-751001105FILTER ASS'Y5500-8540046CASE COMP.5500-751101106CLIP1260-8546047REEL1850-751201107SCREW5500-8551048SPRING,spiral1850-751301108CLIP1950-8612049SCREW1850-751511109LABEL5501-9112250ROPE1850-751601110RING5500-8223051KNOB1140-753201111VALVE3356-8131052PLATE,stopper5500-751701112SPRING1850-8122053PULLEY ASS'Y1850-752211113SCREW1850-8122054RATCHET1850-752301115LEVER3310-8123056SCREW0263-904164116PIN2629-2113058SCREW1752-8111024444  |      |                  |             |      |      |              |             | 1    |
| 43       SPACER       1260-71261       2       103       PACKING       5500-85220         44       BOLT       3310-72150       2       104       PIPE COMP.       5500-85300         45       RECOIL ASS'Y       5500-75100       1       105       FILTER ASS'Y       5500-85400         46       CASE COMP.       5500-75110       1       106       CLIP       1260-85460         47       REEL       1850-75120       1       107       SCREW       5500-85510         48       SPRING,spiral       1850-75130       1       108       CLIP       1950-86120         49       SCREW       1850-75151       1       109       LABEL       5501-91122         50       ROPE       1850-75160       1       110       RING       5500-82230         51       KNOB       1140-75320       1       111       VALVE       3356-81310         52       PLATE,stopper       5500-75170       1       112       SPRING       1850-81220         53       PULLEY ASS'Y       1850-75221       1       113       SCREW       1850-81220         54       RATCHET       1850-75230       1       115       LEVER       3310-81230   |      |                  |             |      |      |              |             | 1    |
| 44BOLT3310-721502104PIPE COMP.5500-8530045RECOIL ASS'Y5500-751001105FILTER ASS'Y5500-8540046CASE COMP.5500-751101106CLIP1260-8546047REEL1850-751201107SCREW5500-8551048SPRING,spiral1850-751301108CLIP1950-8612049SCREW1850-751511109LABEL5501-9112250ROPE1850-751601110RING5500-8223051KNOB1140-753201111VALVE3356-8131052PLATE,stopper5500-751701112SPRING1850-8122053PULLEY ASS'Y1850-752011113SCREW1850-8122054RATCHET1850-752301115LEVER3310-8123056SCREW0263-904164116PIN2629-2113058SCREW1752-811102505050   | 1 1  |                  |             |      |      |              |             | 1    |
| 45RECOIL ASS'Y5500-751001105FILTER ASS'Y5500-8540046CASE COMP.5500-751101106CLIP1260-8546047REEL1850-751201107SCREW5500-8551048SPRING,spiral1850-751301108CLIP1950-8612049SCREW1850-751511109LABEL5501-9112250ROPE1850-751601110RING5500-8223051KNOB1140-753201111VALVE3356-8131052PLATE,stopper5500-751701112SPRING1850-8122053PULLEY ASS'Y1850-752011113SCREW1850-8122054RATCHET1850-752301115LEVER3310-8123056SCREW0263-904164116PIN2629-2113057CARBURETOR ASS'Y5501-8100011116PIN   | 1 1  |                  |             |      |      |              |             | 1    |
| 46CASE COMP.5500-751101106CLIP1260-8546047REEL1850-751201107SCREW5500-8551048SPRING,spiral1850-751301108CLIP1950-8612049SCREW1850-751511109LABEL5501-9112250ROPE1850-751601110RING5500-8223051KNOB1140-753201111VALVE3356-8131052PLATE,stopper5500-751701112SPRING1850-8122053PULLEY ASS'Y1850-752011113SCREW1850-8122054RATCHET1850-752301114PIN3310-8125055SPRING1850-752301115LEVER3310-8123056SCREW0263-904164116PIN2629-2113057CARBURETOR ASS'Y5501-8100011116PIN  | 1    |                  |             |      |      |              |             |      |
| 47REEL1850-751201107SCREW5500-8551048SPRING,spiral1850-751301108CLIP1950-8612049SCREW1850-751511109LABEL5501-9112250ROPE1850-751601110RING5500-8223051KNOB1140-753201111VALVE3356-8131052PLATE,stopper5500-751701112SPRING1850-8127053PULLEY ASS'Y1850-752011113SCREW1850-8122054RATCHET1850-752211114PIN3310-8125055SPRING1850-752301115LEVER3310-8123056SCREW0263-904164116PIN2629-2113057CARBURETOR ASS'Y5501-81000111116PIN58SCREW1752-8111021116PIN1   | 1    |                  |             |      |      |              |             |      |
| 48SPRING,spiral1850-751301108CLIP1950-8612049SCREW1850-751511109LABEL5501-9112250ROPE1850-751601110RING5500-8223051KNOB1140-753201111VALVE3356-8131052PLATE,stopper5500-751701112SPRING1850-8127053PULLEY ASS'Y1850-752011113SCREW1850-8122054RATCHET1850-752211114PIN3310-8125055SPRING1850-752301115LEVER3310-8123056SCREW0263-904164116PIN2629-2113057CARBURETOR ASS'Y5501-810001111458SCREW1752-81110211414   | 1    |                  |             |      |      |              |             | 1    |
| 49SCREW1850-751511109LABEL5501-9112250ROPE1850-751601110RING5500-8223051KNOB1140-753201111VALVE3356-8131052PLATE,stopper5500-751701112SPRING1850-8127053PULLEY ASS'Y1850-752011113SCREW1850-8122054RATCHET1850-752211114PIN3310-8125055SPRING1850-752301115LEVER3310-8123056SCREW0263-904164116PIN2629-2113057CARBURETOR ASS'Y5501-810001114PIN58SCREW1752-811102114PIN   | 1    |                  |             |      |      |              |             | 3    |
| 50         ROPE         1850-75160         1         110         RING         5500-82230           51         KNOB         1140-75320         1         111         VALVE         3356-81310           52         PLATE,stopper         5500-75170         1         112         SPRING         1850-81270           53         PULLEY ASS'Y         1850-75201         1         113         SCREW         1850-81220           54         RATCHET         1850-75221         1         114         PIN         3310-81250           55         SPRING         1850-75230         1         115         LEVER         3310-81230           56         SCREW         0263-90416         4         116         PIN         2629-21130           57         CARBURETOR ASS'Y         5501-81000         1         1         56         SCREW         1752-81110         2         56  | 1    |                  |             |      |      |              |             |      |
| 51         KNOB         1140-75320         1         111         VALVE         3356-81310           52         PLATE,stopper         5500-75170         1         112         SPRING         1850-81270           53         PULLEY ASS'Y         1850-75201         1         113         SCREW         1850-81220           54         RATCHET         1850-75221         1         114         PIN         3310-81220           55         SPRING         1850-75230         1         115         LEVER         3310-81230           56         SCREW         0263-90416         4         116         PIN         2629-21130           57         CARBURETOR ASS'Y         5501-81000         1         1         56         SCREW         1752-81110         2         56         56  |      |                  |             |      |      |              |             |      |
| 52PLATE,stopper5500-751701112SPRING1850-8127053PULLEY ASS'Y1850-752011113SCREW1850-8122054RATCHET1850-752211114PIN3310-8125055SPRING1850-752301115LEVER3310-8123056SCREW0263-904164116PIN2629-2113057CARBURETOR ASS'Y5501-8100011158SCREW1752-81110211  | 1 1  |                  |             |      |      |              |             |      |
| 53         PULLEY ASS'Y         1850-75201         1         113         SCREW         1850-81220           54         RATCHET         1850-75221         1         114         PIN         3310-81250           55         SPRING         1850-75230         1         115         LEVER         3310-81230           56         SCREW         0263-90416         4         116         PIN         2629-21130           57         CARBURETOR ASS'Y         5501-81000         1         1         56         SCREW         2629-21130  | 1 1  |                  |             |      |      |              |             | 1    |
| 54         RATCHET         1850-75221         1         114         PIN         3310-81250           55         SPRING         1850-75230         1         115         LEVER         3310-81230           56         SCREW         0263-90416         4         116         PIN         2629-21130           57         CARBURETOR ASS'Y         5501-81000         1         1         1         1           58         SCREW         1752-81110         2         1         1         1  | 1 1  |                  |             |      |      |              |             |      |
| 55         SPRING         1850-75230         1         115         LEVER         3310-81230           56         SCREW         0263-90416         4         116         PIN         2629-21130           57         CARBURETOR ASS'Y         5501-81000         1         1         1         58         SCREW         1752-81110         2         1         1         1         1         1         1         1         2629-21130         1 <td< td=""><td>1 1</td><td></td><td></td><td></td><td></td><td></td><td></td><td></td></td<>   | 1 1  |                  |             |      |      |              |             |      |
| 56         SCREW         0263-90416         4         116         PIN         2629-21130           57         CARBURETOR ASS'Y         5501-81000         1         1         1         1         1         1         1         1         1         1         1         1         1         1         1         2629-21130         1 <td></td> <td></td> <td></td> <td></td> <td></td> <td></td> <td></td> <td></td>  |      |                  |             |      |      |              |             |      |
| 57         CARBURETOR ASS'Y         5501-81000         1           58         SCREW         1752-81110         2  |      |                  |             |      |      |              |             | 3    |
| 58 SCREW 1752-81110 2   | 1 1  |                  |             |      | ' '  |              | 2020 21100  |      |
|   |      |                  |             |      |      |              |             |      |
|   | 59   | BRACKET          | 5500-81120  | 1    |      |              |             |      |
| 60 RING 1751-81130 1  |      |                  |             |      |      |              |             |      |



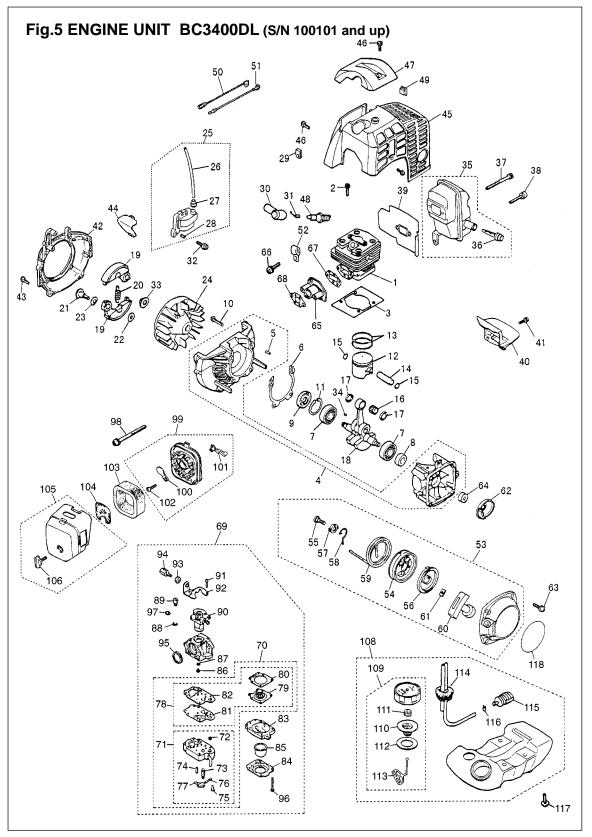
## Fig.3 ENGINE UNIT BC2600DL

| Key#     | Description            | Part Number               | Q'ty | Key#     | Description          | Part Number              | Q'ty |
|----------|------------------------|---------------------------|------|----------|----------------------|--------------------------|------|
| 1        | CYLINDER               | 5911-12110                | 1    | 61       | SWIVEL               | 1881-81140               | 1    |
| 2        | GASKET,base            | 5500-12212                | 1    | 62       | VALVE ASS'Y          |                          | 1    |
| 3        | BOLT                   | 1850-12130                | 2    | 63       | SCREW,adjuster       | 1918-81170               | 1    |
| 4        | INSULATOR              | 1920-13162                | 1    | 64       | NUT,adjuster         | 1751-81180               | 1    |
| 5        | GASKET, insulator      | 5500-13121                | 1    | 65       | RING                 | 1881-81130               | 1    |
| 6        | GASKET, carburetor     | 5500-13131                | 1    | 66       | O-RING               | 1751-81240               | 1    |
| 7        | SCREW                  | 0263-90520                | 2    | 67       | JET                  | 5500-81251               | 1    |
| 8        | MUFFLER ASS'Y          | 5850-15100                | 1    | 68       | DIAPHRAGM            | 3310-81260               | 1    |
| 9        |                        | 4004 45400                |      | 69       | GASKET,pump          | 1065-81410               | 1    |
| 10       | ARRESTER               | 1601-15120                | 1    | 70       |                      | 1065-81420               | 1    |
| 11<br>12 | BOLT<br>GASKET,muffler | 01252-30550<br>5910-15211 | 2    | 71<br>72 | BODY ASS'Y<br>SCREEN | 1850-81450<br>3306-81380 | 1    |
| 13       | PLATE, muffler         | 5500-15220                |      | 73       | GASKET, diaphragm    | 1850-81470               |      |
| 14       | SCREW                  | 0263-90416                |      | 74       | BODY,purge           | 1850-81470               |      |
| 15       | CRANKCASE COMP.        | 5500-21100                |      | 74       | PUMP,priming         | 1751-81510               |      |
| 16       | GASKET,case            | 5500-21141                |      | 76       | COVER,pump           | 1850-81520               |      |
| 17       | BEARING                | 06030-06001               | 2    | 77       | SCREW                | 1850-81520               | 4    |
| 18       | OIL SEAL               | 2169-21210                | 1    | 78       | WASHER               | 5500-81160               | 1    |
| 19       | OIL SEAL               | 1850-21220                |      | 79       | SCREW                | 0263-30555               | 2    |
| 20       | SNAP RING              | 04065-02812               |      | 80       | BODY ASS'Y           | 5500-82102               | 1    |
| 21       | SCREW                  | 01252-30530               | 4    | 81       | SLEEVE               | 1970-82190               | 2    |
| 22       | PISTON                 | 5910-41110                | 1    | 82       | PLATE,choke          | 5500-82131               | 1    |
| 23       | RING                   | 5910-41210                | 2    | 83       | LEVER,choke          | 5500-82140               | 1    |
| 24       | PIN                    | 1600-41310                | 1    | 84       | SCREW                | 2630-33610               |      |
| 25       | SNAP RING              | 1260-41320                | 2    | 85       | ELEMENT              | 5500-82171               | 1    |
| 26       | BEARING                | 1140-41330                |      | 86       | COVER ASS'Y          | 5600-82202               | 1    |
| 27       | WASHER                 | 1101-41340                | 2    | 87       | KNOB                 | 5500-82221               | 1    |
| 28       | CRANKSHAFT COMP.       | 5500-42001                | 1    | 88       | COVER,fan            | 5501-31111               | 1    |
| 29       | NUT                    | 1650-43230                | 1    | 89       | SCREW                | 0263-90520               | 4    |
| 30       | KEY                    | 1000-43240                | 1    | 90       | COVER,engine         | 5580-32112               | 1    |
| 31       | SHOE, clutch           | 1140-51111                | 2    | 91       | SCREW                | 1850-32160               | 1    |
| 32       | SCREW                  | 1140-51250                | 2    | 92       | SCREW                | 1900-31410               | 2    |
| 33       | SPRING                 | 1970-51221                | 1    | 93       | GUARD,plug           | 5500-32210               | 1    |
| 34       | WASHER                 | 1140-51230                | 2    | 94       | SCREW                | 0263-90514               | 1    |
| 35       | WASHER                 | 1970-51241                | 2    | 95       | SPARKPLUG            | 5602-73110               | 1    |
| 36       | ROTOR                  | 5501-71110                | 1    | 96       | GROMMET              | 1852-72121               | 1    |
| 37       | COIL ASS'Y             | 5501-71201                | 1    | 97       | CORD COMP.           | 5501-73201               | 1    |
| 38       | CORD                   | 5500-71220                | 1    | 98       | TANK ASS'Y           | 5911-85002               | 1    |
| 39       | CAP                    | 2616-71320                | 1    | 99       | CAP ASS'Y            | 5601-85200               | 1    |
| 40       | CAP,plug               | 1900-72111                | 1    | 100      | HOLDER               | 5601-85230               | 1    |
| 41       | SPRING                 | 1900-72120                | 1    | 101      | CAP,holder           | 5600-85240               | 1    |
| 42       | GROMMET                | 5500-72130                | 1    | 102      | VALVE                | 5600-85250               | 1    |
| 43       | SPACER                 | 1260-71261                | 2    | 103      | PACKING              | 5500-85220               | 1    |
| 44       | BOLT                   | 3310-72150                | 2    | 104      | PIPE COMP.           | 5911-85300               | 1    |
| 45       | RECOIL ASS'Y           | 5500-75100                | 1    | 105      | FILTER ASS'Y         | 5500-85400               | 1    |
| 46       | CASE COMP.             | 5500-75110                | 1    | 106      | CLIP                 | 1260-85460               | 1    |
| 47       | REEL                   | 1850-75120                | 1    | 107      | SCREW                | 5500-85510               | 2    |
| 48       | SPRING, spiral         | 1850-75130                | 1    | 108      | SCREW                | 5910-85510               | 1    |
| 49       | SCREW                  | 1850-75151                | 1    | 109      | CLIP                 | 1950-86120               | 1    |
| 50       | ROPE                   | 1850-75160                |      | 110      | LABEL                | 5911-91121               |      |
| 51       | KNOB                   | 1140-75320                |      | 111      | STAND                | 1897-31911               |      |
| 52       | PLATE, stopper         | 5500-75170                | 1    | 112      | RING                 | 5500-82230               |      |
| 53       | PULLEY ASS'Y           | 1850-75201                |      | 113      | VALVE                | 3356-81310               | 1    |
| 54       | RATCHET                | 1850-75221                |      | 114      | SPRING               | 1850-81270               |      |
| 55       | SPRING                 | 1850-75230                | 1    | 115      | SCREW                | 1850-81220               | 1    |
| 56       | SCREW                  | 0263-90416                | 4    | 116      | PIN<br>LEVER         | 3310-81250               | 1    |
| 57       | CARBURETOR ASS'Y       | 5911-81000                | 1    | 117      |                      | 3310-81230               | 1    |
| 58<br>59 | SCREW<br>BRACKET       | 1752-81110<br>5500-81120  | 2    | 118      | PIN                  | 2629-21130               | 3    |
| 60       | RING                   | 1751-81130                | 1    |          |                      |                          |      |
| 00       | NINO                   | 1101-01100                | L '  |          |                      |                          |      |



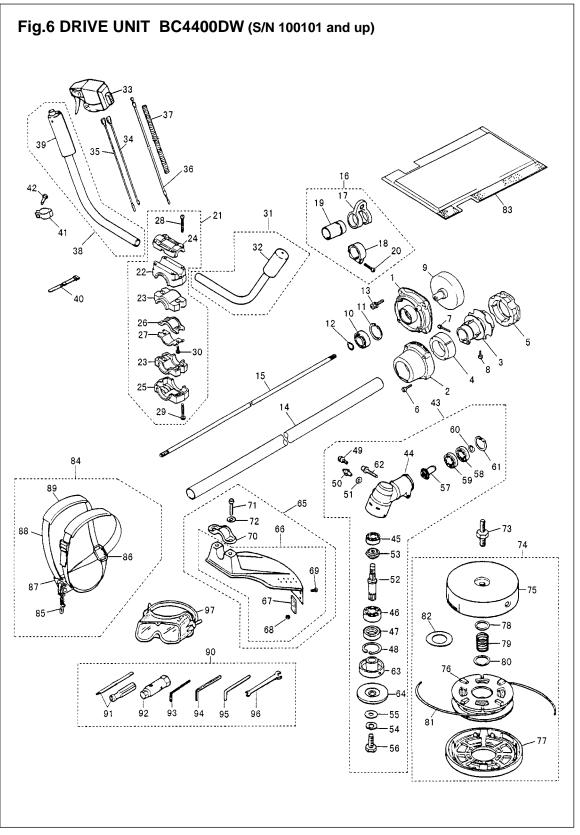
## Fig.4 DRIVE UNIT BC3400DL (S/N 100101 and up)

|          |                          |                            | 1 1  |      |                                 |               | 1    |
|----------|--------------------------|----------------------------|------|------|---------------------------------|---------------|------|
| Key#     | Description              | Part Number                | Q'ty | Key# | Description                     | Part Number   | Q'ty |
| 1        | HOUSING                  | 4050-11110                 | 1    | 61   | SHAFT                           | 6041-99220    | 1    |
| 2        | CAP                      | 4050-11150                 | 1    | 62   | COM.TAP.HEAD 6"                 | PT100         | 1    |
| 3        | JOINT                    | 4050-11210                 | 1    | 63   | • CASE                          | 6041-99111    | 1    |
| 4        | ABSORBER-F               | 4050-11250                 | 1    | 64   | <ul> <li>CORD HOLDER</li> </ul> | 6041-99140    | 1    |
| 5        | ABSORBER-R               | 4050-11260                 | 1    | 65   | COVER                           | 6041-99130    | 1    |
| 6        | BOLT                     | 01252-30530                | 4    | 66   | • PLATE                         | 3268-15150    | 1    |
| 7        | BOLT                     | 01252-30630                | 1    | 67   | SPRING                          | 6041-99161    | 1    |
| 8        | BOLT                     | 01252-30510                | 1    | 68   | • PLATE                         | 3268-15170    | 1    |
| 9        | DRUM,clutch              | 4050-11311                 | 1    | 69   | CORD                            | 6041-99181    | 1    |
| 10       | BEARING                  | 06004-06202                | 1    | 70   | • SPACER                        | 6460-15210    | 1    |
| 11       | SNAPRING                 | 04065-03515                | 1    | 71   | HARNESS ASSY                    | 6565-95200    | 1    |
| 12       | SNAPRING                 | 04064-01510                | 1    | 72   | • HOOK                          | 6565-17210    | 1    |
| 13       | BOLT                     | 6468-91150                 | 4    | 73   | • PLATE                         | 6565-17220    | 1    |
| 14       | PIPE COMP                | 4001-12100                 | 1    | 74   | HANGER COMP                     | 6565-95230    | 1    |
| 15       | GRIP                     | 3577-32141                 | 1    | 75   | • BAND                          | 6565-17200-01 | 1    |
| 16       | DRIVE SHAFT              | 4050-12211                 | 1    | 76   | PROTECTOR                       | 6565-17200-02 | 1    |
| 17       | HANGER ASSY              | 6520-17100                 | 1    | 77   | TOOL SET                        | 3532-91000    | 1    |
| 18       | • HANGER                 | 6520-17110                 | 1    | 78   | SCREW DRIVER                    | 1030-91340    | 1    |
| 19       | • CLAMP                  | 6520-17120                 | 1    | 79   | SOCKET                          | 3239-91310    | 1    |
| 20       | • SPACER                 | 6520-17130                 |      | 80   | WRENCH                          | 09007-00425   | 1    |
| 21       | • SCREW                  | 0263-90525                 |      | 81   | WRENCH                          | 09007-00528   |      |
| 22       | LEVER ASSY               | 6232-12400                 |      | 82   | BAR                             | 3540-91110    |      |
| 23       | CORD(A),black            | T3003-14420                |      | 83   | SPANNER                         | 3540-91120    | 1    |
| 24       | CORD(B),red              | T3003-14420                |      | 84   | GOGGLE                          | 6242-92110    |      |
| 25       | CABLE COMP               | 1855-82100                 |      | 04   | GOOGEE                          | 0242-92110    | '    |
| 26       | TUBE                     | T3003-14510                |      |      |                                 |               |      |
| 27       | GEARCASE ASSY            | T3003-14310                |      |      |                                 |               |      |
| 28       | • GEARCASE               | 3541-13114                 |      |      |                                 |               |      |
| 29       | • BEARING                | 06000-06000                |      |      |                                 |               |      |
| 30       | • BEARING                | 06000-06201                |      |      |                                 |               |      |
| 31       | • SEAL                   | 3180-13141                 | 1    |      |                                 |               |      |
| 32       | • SNAPRING               |                            | 1    |      |                                 |               |      |
| 33       | • BOLT                   | 04065-03212<br>01252-30510 |      |      |                                 |               |      |
| 34       |                          | 3199-13350                 | 1    |      |                                 |               |      |
|          | FITTING,grease           |                            | 1    |      |                                 |               |      |
| 35<br>36 | • WASHER<br>• SHAFT      | 01641-20608                | 1    |      |                                 |               |      |
| 37       | • GEAR                   | 4050-13210                 | 1    |      |                                 |               |      |
|          |                          |                            | 1    |      |                                 |               |      |
| 38<br>39 | • WASHER<br>• WASHER     | 3310-43210                 | 1    |      |                                 |               |      |
|          |                          | 01643-30823                | 1    |      |                                 |               |      |
| 40       | BOLT,LH                  | 3579-33260                 | 1    |      |                                 |               |      |
| 41 42    |                          | 3541-13311                 | 1    |      |                                 |               |      |
| 42       | BEARING                  | 06001-06000                |      |      |                                 |               |      |
|          | BEARING                  | 06000-06000                |      |      |                                 |               |      |
| 44       | • SNAPRING<br>• SNAPRING | 3180-13330                 | 1    |      |                                 |               |      |
| 45       |                          | 04065-02612                |      |      |                                 |               |      |
| 46       |                          | 3540-13260                 |      |      |                                 |               |      |
| 47       | HOLDER(A)                | 3541-13241                 |      |      |                                 |               |      |
| 48       | • HOLDER(B)              | 3541-13251                 |      |      |                                 |               |      |
| 49       |                          | 6462-14100                 |      |      |                                 |               |      |
| 50       | HANDLE                   | 6462-14310                 | 1    |      |                                 |               |      |
| 51       | CLAMP     SCDEW          | 6462-14320                 | 1    |      |                                 |               |      |
| 52       | • SCREW                  | 0263-90535                 | 4    |      |                                 |               |      |
| 53       | GUARD ASSY               | 6358-24002                 |      |      |                                 |               |      |
| 54       | • GUARD COMP             | 6538-24102                 |      |      |                                 |               |      |
| 55       | • • BLADE                | 6041-24140                 | 1    |      |                                 |               |      |
| 56       | ••NUT                    | 3320-15310                 | 2    |      |                                 |               |      |
| 57       | •• SCREW                 | 0263-30512                 | 2    |      |                                 |               |      |
| 58       | CLAMP                    | 3541-24121                 | 1    |      |                                 |               |      |
| 59       |                          | 3540-24130                 | 2    |      |                                 |               |      |
| 60       | • WASHER                 | 0290-20615                 | 2    |      |                                 |               |      |



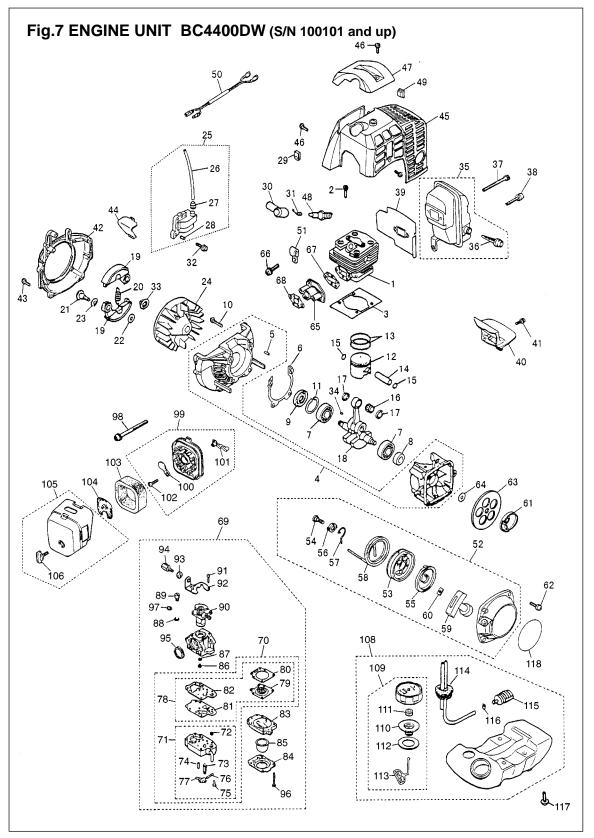
## Fig.5 ENGINE UNIT BC3400DL (S/N 100101 and up)

| Key#     | Description                                     | Part Number               | Q'ty | Key#       | Description   | Part Number              | Q'ty |
|----------|---|---------------------------|------|------------|---|--------------------------|------|
| 1        | CYLINDER  | 4700-12110                | 1    | 61         | <ul> <li>PLATE,stopper</li> </ul>                     | 5500-75170               | 1    |
| 2        | BOLT  | 1850-12130                | 4    | 62         | PULLEY  | 4500-75210               | 1    |
| 3        | GASKET,base                                     | 4500-13120                | 1    | 63         | SCREW   | 4500-75511               | 4    |
| 4        | CRANKCASE COMP.                                 | 4500-21101                | 1    | 64         | COLLAR  | 4700-75310               | 1    |
| 5        | • PIN   | 2629-21130                | 3    | 65         | INSULATOR   | 4500-13161               | 1    |
| 6        | GASKET,case                                     | 4500-21140                | 1    | 66         | SCREW   | 4500-13181               | 2    |
| 7        | BEARING   | 06030-06201               | 2    | 67         | GASKET, insulator                                     | 4700-13150               | 1    |
| 8        | OIL SEAL  | 4810-21210                |      | 68         | GASKET, carburetor                                    | 4500-13130               | 1    |
| 9        | OIL SEAL  | 1650-21220                |      | 69         | CARBURETOR ASS'Y                                      | T1006-81000              | 1    |
| 10       | BOLT  | 01252-30530               | 4    | 70         | REBUILT KIT   | 5602-06030               | 1    |
| 11       | SNAP RING<br>PISTON                             | 04065-03212<br>4700-41110 | 1    | 71         | BODY ASS'Y     SCREEN                                 | 1850-81450               | 1    |
| 13       | RING  | 1650-41210                | 2    | 72         | ••• VALVE   |                          |      |
| 14       | PIN   | 1030-41210                |      | 74         | ••• SPRING  |                          |      |
| 15       | RING  | 1300-41320                | 2    | 75         | ••• SCREW   |                          |      |
| 16       | BEARING   | T2100-41410               |      | 76         | ••• PIN   |                          | _    |
| 17       | WASHER  | 2850-41510                | 2    | 77         | •••LEVER  |                          | _    |
| 18       | CRANKSHAFT COMP.                                | 4500-42000                | 1    | 78         | •• GASKET KIT   | 5602-06020               | 1    |
| 19       | SHOE, clutch                                    | 4700-51110                | 2    | 79         | ••• DIAPHRAGM   |                          | _    |
| 20       | SPRING  | 1651-51220                | 1    | 80         | ••• GASKET, diaphragm                                 |                          | _    |
| 21       | SCREW   | 1200-51211                | 2    | 81         | ••• DIAPHRAGM,pump                                    |                          | -    |
| 22       | WASHER  | 1200-51230                | 2    | 82         | ••• GASKET,pump                                       |                          | -    |
| 23       | WASHER  | 1200-51241                | 2    | 83         | <ul> <li>BODY,purge</li> </ul>                        | 1850-81490               | 1    |
| 24       | ROTOR   | 4700-71110                | 1    | 84         | <ul> <li>COVER,pump</li> </ul>                        | 1850-81520               | 1    |
| 25       | COIL ASS'Y                                      | 4700-71200                | 1    | 85         | <ul> <li>PUMP,priming</li> </ul>                      | 1751-81510               | 1    |
| 26       | • CORD  | 4500-71220                | 1    | 86         | • JET   | T1006-81250              | 1    |
| 27       | • CAP   | 4700-71230                | 1    | 87         | • O-RING  | 1751-81240               | 1    |
| 28       | • PIN   | 4700-71240                | 2    | 88         | • RING  | 1751-81130               | 1    |
| 29       | GROMMET   | 5500-72130                |      | 89         | • SWIVEL  | 1881-81140               | 1    |
| 30       | CAP,plug  | 5500-72110                |      | 90         | VALVE ASS'Y   | 4750 04440               | 1    |
| 31       | SPRING  | 1900-72120                | 1    | 91         | • SCREW   | 1752-81110               | 2    |
| 32<br>33 | BOLT<br>NUT                                     | 4500-72150                | 2    | 92<br>93   | BRACKET   | 5500-81120               | 1    |
| 33       | KEY   | 1650-43230<br>1000-43240  |      | 93         | <ul><li>NUT,adjuster</li><li>SCREW,adjuster</li></ul> | 1751-81180<br>1918-81170 | 1    |
| 35       | MUFFLER ASS'Y                                   | T1006-15100               |      | 94<br>95   | • RING  | 1881-81130               | 1    |
| 36       | • ARRESTER                                      | 1601-15120                |      | 95         | • SCREW   | 1850-81530               | 4    |
| 37       | BOLT  | 01252-30560               | 2    | 97         | • WASHER  | 5500-81160               | 1    |
| 38       | BOLT  | 3310-31720                | 1    | 98         | SCREW   | 0263-90550               | 2    |
| 39       | GASKET  | 4700-15211                |      | 99         | BODY ASS'Y  | 4500-82100               | 1    |
| 40       | PLATE   | 4500-15221                |      | 100        | PLATE,choke   | 4500-82130               | 1    |
| 41       | SCREW   | 0263-90514                |      | 101        | LEVER,choke   | 4500-82140               | 1    |
| 42       | COVER   | 4700-31110                | 1    | 102        | SCREW   | 2630-33610               | 1    |
| 43       | BOLT  | 3310-12281                | 4    | 103        | ELEMENT   | 4500-82170               | 1    |
| 44       | PLATE   | 4700-31210                | 1    | 104        | SCREEN  | 4500-82180               | 1    |
| 45       | COVER   | 4500-32110                | 1    | 105        | COVER ASS'Y   | 4500-82201               | 1    |
| 46       | SCREW   | 4500-32120                | 4    | 106        | KNOB  | 5500-82221               | 1    |
| 47       | GUARD   | 4500-32210                | 1    |            |   |                          |      |
| 48       | SPARKPLUG                                       | 5602-73110                | 1    | 108        | TANK ASS'Y  | T1013-85002              | 1    |
| 49       | GROMMET   | 1852-72121                | 1    | 109        | • CAP ASS'Y   | T1015-85202              | 1    |
| 50       | CORD  | T1006-73220               | 1    | 110        | • HOLDER-A  | 4500-85300               | 1    |
| 51       | CORD,earth                                      | T1006-73230               |      | 111        | •• FILTER   | 5601-85260               | 1    |
| 52       | CLAMP   | 1140-72231                |      | 112        | PACKING   | 4500-85220               | 1    |
| 53       | RECOIL ASS'Y                                    | 4500-75100                |      | 113        | •• STOPPER  | 4820-85260               | 1    |
| 54       | • REEL  | 4500-75120                | 1    | 114        | • PIPE COMP.  | 5500-85300               | 1    |
| 55       | SCREW     SPRINC optrol                         | 4500-75150                | 1    | 115        | • FILTER ASS'Y  | 3302-85400               | 1    |
| 56<br>57 | <ul><li>SPRING, spiral</li><li>COLLAR</li></ul> | 1850-75130                | 1    | 116<br>117 | • CLIP<br>SCREW                                       | 1260-85460<br>1600-86120 | 1    |
| 57<br>58 | • ARM   | 4500-75180                | 1    | 117        | LABEL,recoil  | T1006-75412              | 4    |
| 50       | • ROPE  | 4500-75190<br>4500-75160  | 1    | 110        |   | 11000-73412              | '    |
| 60       | • KNOB  | 1140-75320                | 1    |            |   |                          |      |
| 00       |   | 11-10-73320               |      |            |   |                          |      |



## Fig.6 DRIVE UNIT BC4400DW (S/N 100101 and up)

| Key#     | Description                        | Part Number               | Q'ty       | Key#     | Description                      | Part Number              | Q'ty |
|----------|------------------------------------|---------------------------|------------|----------|----------------------------------|--------------------------|------|
| 1        | HOUSING                            | 4050-11110                | 1          | 61       | <ul> <li>SNAPRING</li> </ul>     | 04065-02612              | 1    |
| 2        | CAP                                | 4050-11150                | 1          | 62       | • BOLT                           | 3540-13260               | 1    |
| 3        |                                    | 4050-11210                |            | 63       | HOLDER(A)                        | 3541-13241               |      |
| 4        | ABSORBER-F                         | 4050-11250                | 1          | 64       | HOLDER(B)                        | 3541-13251               | 1    |
| 5        | ABSORBER-R<br>BOLT                 | 4050-11260<br>01252-30530 | 1 4        | 65<br>66 | GUARD ASSY<br>• GUARD COMP       | 6359-24000<br>6359-24100 | 1    |
| 7        | BOLT                               | 01252-30630               |            | 67       | • BLADE                          | 6357-24150               |      |
| 8        | BOLT                               | 01252-30510               | 1          | 68       | • • NUT                          | 3320-15310               | 2    |
| 9        | DRUM,clutch                        | 4050-11311                | 1          | 69       | •• SCREW                         | 0263-30512               | 2    |
| 10       | BEARING                            | 06004-06202               | 1          | 70       | CLAMP                            | 3541-24121               | 1    |
| 11       | SNAPRING                           | 04065-03515               | 1          | 71       | BOLT                             | 3540-24130               | 2    |
| 12       | SNAPRING                           | 04064-01510               | 1          | 72       | • WASHER                         | 0290-20615               | 2    |
| 13       | BOLT                               | 6468-91150                | 4          | 73       | SHAFT                            | 6041-99220               | 1    |
| 14       | PIPE COMP                          | 4050-12100                |            | 74       | COM.TAP.HEAD 6"                  | PT100                    | 1    |
| 15       | DRIVE SHAFT                        | 3540-12212                |            | 75       | CASE                             | 6041-99111               |      |
| 16       | HANGER ASSY                        | 6520-17100                |            | 76       | CORD HOLDER                      | 6041-99140               |      |
| 17       | HANGER                             | 6520-17110                |            | 77       | COVER                            | 6041-99130               | 1    |
| 18<br>19 | CLAMP     SDACEP                   | 6520-17120<br>6520-17130  | 1          | 78<br>79 |                                  | 3268-15150               | 1    |
| 20       | • SPACER<br>• SCREW                | 0263-90525                |            | 80       | • SPRING<br>• PLATE              | 6041-99161<br>3268-15170 |      |
| 20       | BRACKET ASSY                       | 4050-14101                |            | 81       | • CORD                           | 6041-99181               |      |
| 22       | BRACKET                            | 4050-14101                |            | 82       | SPACER                           | 6460-15210               |      |
| 23       | ABSORBER                           | 4050-14140                | 2          | 83       | PROTECTOR                        | 4050-17110               |      |
| 24       | • CAP,Upper                        | 3257-14192                | 1          | 84       | HARNESS ASSY                     | 6565-95200               |      |
| 25       | • CAP,Lower                        | 4050-14121                | 1          | 85       | • HOOK                           | 6565-17210               |      |
| 26       | • CLAMP(A)                         | 4050-14150                | 1          | 86       | • PLATE                          | 6565-17220               |      |
| 27       | • CLAMP(B)                         | 4050-14160                | 1          | 87       | HANGER COMP                      | 6565-95230               | 1    |
| 28       | • BOLT                             | 01252-30525               | 4          | 88       | • BAND                           | 6565-17200-01            | 1    |
| 29       | • BOLT                             | 01252-30535               | 2          | 89       | <ul> <li>PROTECTOR</li> </ul>    | 6565-17200-02            | 1    |
| 30       | • BOLT                             | 01252-30514               | 2          | 90       | TOOL SET                         | 3532-91000               | 1    |
| 31       | HANDLE COMP,Left                   | 3540-14200                | 1          | 91       | <ul> <li>SCREW DRIVER</li> </ul> | 1030-91340               | 1    |
| 32       | • GRIP                             | 3540-14220                | 1          | 92       | <ul> <li>SOCKET</li> </ul>       | 3239-91310               | 1    |
| 33       | LEVER ASSY                         | 6234-14601                | 1          | 93       | WRENCH                           | 09007-00425              | 1    |
| 34       | CORD(A),black                      | T3004-14710               | 1          | 94       | WRENCH                           | 09007-00528              | 1    |
| 35       | CORD(B),red                        | T3004-14720               |            | 95       | • BAR                            | 3540-91110               |      |
| 36       | CABLE COMP                         | 5915-83100                |            | 96       | SPANNER                          | 3540-91120               | 1    |
| 37       |                                    | T3004-14810               | 1          | 97       | GOGGLE                           | 6242-92110               | 1    |
| 38<br>39 | HANDLE COMP,Right<br>• GRIP        | 6242-14400<br>3540-14321  | 1          |          |                                  |                          |      |
| 40       | BAND                               | 3540-14321                |            |          |                                  |                          |      |
| 40       | CLAMP                              | 3260-14251                |            |          |                                  |                          |      |
| 42       | SCREW                              | 0260-00516                |            |          |                                  |                          |      |
| 43       | GEARCASE ASSY                      | T3003-13000               | 1          |          |                                  |                          |      |
| 44       | • GEARCASE                         | 3541-13114                | 1          |          |                                  |                          |      |
| 45       | BEARING                            | 06000-06000               | 1          |          |                                  |                          |      |
| 46       | BEARING                            | 06000-06201               | 1          |          |                                  |                          |      |
| 47       | • SEAL                             | 3180-13141                | 1          |          |                                  |                          |      |
| 48       | <ul> <li>SNAPRING</li> </ul>       | 04065-03212               | 1          |          |                                  |                          |      |
| 49       | • BOLT                             | 01252-30510               | 1          |          |                                  |                          |      |
| 50       | <ul> <li>FITTING,grease</li> </ul> | 3199-13350                | 1          |          |                                  |                          |      |
| 51       | • WASHER                           | 01641-20608               | 1          |          |                                  |                          |      |
| 52       | • SHAFT                            | 4050-13210                | 1          |          |                                  |                          |      |
| 53       | • GEAR                             | 3180-13220                |            |          |                                  |                          |      |
| 54       | WASHER                             | 3310-43210                |            |          |                                  |                          |      |
| 55       | WASHER                             | 01643-30823               |            |          |                                  |                          |      |
| 56       | BOLT,LH                            | 3579-33260                | 1          |          |                                  |                          |      |
| 57       |                                    | 3541-13311                | 1          |          |                                  |                          |      |
| 58<br>59 | • BEARING<br>• BEARING             | 06001-06000               | 1          |          |                                  |                          |      |
| 60       | • SNAPRING                         | 3180-13330                |            |          |                                  |                          |      |
| 00       |                                    | 5100-15550                | <b>_</b> ' |          |                                  | I                        |      |



## Fig.7 ENGINE UNIT BC4400DW (S/N 100101 and up)

| Key#     | Description                       | Part Number                | Q'ty | Key#     | Description                                   | Part Number              | Q'ty |
|----------|-----------------------------------|----------------------------|------|----------|---|--------------------------|------|
| 1        | CYLINDER                          | 4500-12110                 | 1    | 61       | PULLEY  | 4500-75210               | 1    |
| 2        | BOLT                              | 1850-12130                 | 4    | 62       | SCREW   | 4500-75511               | 4    |
| 3        | GASKET,base                       | 4500-13120                 | 1    | 63       | PLATE   | 4500-75310               | 1    |
| 4        | CRANKCASE COMP.                   | 4500-21101                 | 1    | 64       | WASHER  | 01643-20823              | 1    |
| 5        | • PIN                             | 2629-21130                 | 3    | 65       | INSULATOR                                     | 4500-13161               | 1    |
| 6        | GASKET,case                       | 4500-21140                 | 1    | 66       | SCREW   | 4500-13181               | 2    |
| 7        | BEARING                           | 06030-06201                | 2    | 67       | GASKET, insulator                             | 4500-13150               | 1    |
| 8        | OIL SEAL                          | 4810-21210                 |      | 68       | GASKET,carburetor<br>CARBURETOR ASS'Y         | 4500-13130               | 1    |
| 9<br>10  | OIL SEAL<br>BOLT                  | 1650-21220                 | 1    | 69<br>70 |   | T1007-81000              | 1    |
| 11       | SNAP RING                         | 01252-30530<br>04065-03212 | 4    | 70       | • REBUILT KIT<br>• BODY ASS'Y                 | 5602-06030<br>1850-81450 |      |
| 12       | PISTON                            | 4500-41110                 |      | 72       | ••• SCREEN                                    | 1650-61450               |      |
| 13       | RING                              | 1400-41220                 | 2    | 73       | ••• VALVE                                     |                          |      |
| 14       | PIN                               | 2850-41310                 | 1    | 74       | ••• SPRING                                    |                          | _    |
| 15       | RING                              | 1300-41320                 | 2    | 75       | ••• SCREW                                     |                          | _    |
| 16       | BEARING                           | T2100-41410                | 1    | 76       | ••• PIN                                       |                          | _    |
| 17       | WASHER                            | 2850-41510                 | 2    | 77       | •••LEVER                                      |                          | _    |
| 18       | CRANKSHAFT COMP.                  | 4500-42000                 | 1    | 78       | • • GASKET KIT                                | 5602-06020               | 1    |
| 19       | SHOE, clutch                      | 4500-51111                 | 2    | 79       | ••• DIAPHRAGM                                 |                          | _    |
| 20       | SPRING                            | 4500-51220                 | 1    | 80       | •••GASKET,diaphragm                           |                          | _    |
| 21       | SCREW                             | 1200-51211                 | 2    | 81       | ••• DIAPHRAGM,pump                            |                          | -    |
| 22       | WASHER                            | 1200-51230                 | 2    | 82       | ••• GASKET,pump                               |                          | -    |
| 23       | WASHER                            | 1200-51241                 | 2    | 83       | <ul> <li>BODY,purge</li> </ul>                | 1850-81490               | 1    |
| 24       | ROTOR                             | 4500-71110                 | 1    | 84       | <ul> <li>COVER,pump</li> </ul>                | 1850-81520               | 1    |
| 25       | COIL ASS'Y                        | 4500-71200                 | 1    | 85       | <ul> <li>PUMP,priming</li> </ul>              | 1751-81510               | 1    |
| 26       | • CORD                            | 4500-71220                 | 1    | 86       | • JET   | T1007-81250              | 1    |
| 27       | • CAP                             | 2616-71320                 | 1    | 87       | • O-RING                                      | 1751-81240               | 1    |
| 28       | • PIN                             | 3356-21130                 | 2    | 88       | • RING  | 1751-81130               | 1    |
| 29       | GROMMET                           | 5500-72130                 | 1    | 89       | • SWIVEL                                      | 1881-81140               | 1    |
| 30       | CAP,plug                          | 5500-72110                 | 1    | 90       | VALVE ASS'Y                                   |                          | 1    |
| 31       | SPRING                            | 1900-72120                 | 1    | 91       | • SCREW                                       | 1752-81110               | 2    |
| 32       | BOLT                              | 4500-72150                 | 2    | 92       | BRACKET                                       | 5500-81120               | 1    |
| 33<br>34 | NUT<br>KEY                        | 1650-43230                 | 1    | 93<br>94 | NUT,adjuster     SOREW adjuster               | 1751-81180               | 1    |
| 1        |                                   | 1000-43240                 |      | 94<br>95 | <ul><li>SCREW,adjuster</li><li>RING</li></ul> | 1918-81170               |      |
| 35<br>36 | MUFFLER ASS'Y<br>• ARRESTER       | T1007-15100<br>1601-15120  |      | 95       | • SCREW                                       | 1881-81130<br>1850-81530 | 4    |
| 37       | BOLT                              | 01252-30565                | 2    | 90       | • WASHER                                      | 5500-81160               | 1    |
| 38       | BOLT                              | 3310-31720                 | 1    | 98       | SCREW   | 0263-90550               | 2    |
| 39       | GASKET,muffler                    | 4700-15211                 |      | 99       | BODY ASS'Y                                    | 4500-82100               | 1    |
| 40       | PLATE, muffler                    | 4500-15221                 |      | 100      | PLATE,choke                                   | 4500-82130               | 1    |
| 41       | SCREW                             | 0263-90514                 |      | 101      | • LEVER,choke                                 | 4500-82140               | 1    |
| 42       | COVER                             | 4500-31110                 | 1    | 102      | • SCREW                                       | 2630-33610               | 1    |
| 43       | BOLT                              | 3310-12281                 | 4    | 103      | ELEMENT                                       | 4500-82170               | 1    |
| 44       | PLATE                             | 4500-31210                 | 1    | 104      | SCREEN  | 4500-82180               | 1    |
| 45       | COVER                             | 4500-32110                 | 1    | 105      | COVER ASS'Y                                   | 4500-82201               | 1    |
| 46       | SCREW                             | 4500-32120                 | 4    | 106      | • KNOB  | 5500-82221               | 1    |
| 47       | GUARD                             | 4500-32210                 | 1    |          |   |                          |      |
| 48       | SPARKPLUG                         | 5602-73110                 | 1    | 108      | TANK ASS'Y                                    | T1015-85003              | 1    |
| 49       | GROMMET                           | 1852-72121                 | 1    | 109      | • CAP ASS'Y                                   | T1015-85202              | 1    |
| 50       | CORD COMP.                        | T1007-73200                | 1    | 110      | • • HOLDER-A                                  | 4500-85300               | 1    |
| 51       | CLAMP                             | 1140-72231                 | 1    | 111      | • • FILTER                                    | 5601-85260               | 1    |
| 52       | RECOIL ASS'Y                      | 4500-75100                 | 1    | 112      | • PACKING                                     | 4500-85220               | 1    |
| 53       | • REEL                            | 4500-75120                 |      | 113      | STOPPER                                       | 4820-85260               | 1    |
| 54       | • SCREW                           | 4500-75150                 |      | 114      | • PIPE COMP.                                  | T1015-85300              | 1    |
| 55       | SPRING, spiral                    | 1850-75130                 |      | 115      | FILTER ASS'Y                                  | 3302-85400               | 1    |
| 56       | COLLAR                            | 4500-75180                 |      | 116      | • CLIP  | 1260-85460               | 1    |
| 57       | • ARM                             | 4500-75190                 |      | 117      | SCREW   | 1600-86120               | 4    |
| 58       | ROPE     KNOP                     | 4500-75160                 |      | 118      | LABEL, recoil                                 | T1133-75411              | 1    |
| 59       | KNOB     DLATE stopper            | 1140-75320                 |      |          |   |                          |      |
| 60       | <ul> <li>PLATE,stopper</li> </ul> | 5500-75170                 | 1    |          |   |                          |      |

### CALIFORNIA EMISSION CONTROL WARRANTY STATEMENT YOUR WARRANTY RIGHTS AND OBLIGATIONS

**THE CALIFORNIA AIR RESOURCES BOARD** AND KOMATSU ZENOAH Co. ARE PLEASED TO EXPLAIN THE **EMISSION CONTROL SYSTEM WARRANTY** ON YOUR **1995 AND LATER** LAWN AND GARDEN EQUIPMENT ENGINE. IN CALIFORNIA, NEW UTILITY AND LAWN AND GARDEN EQUIPMENT ENGINES MUST BE DESIGNED, BUILT AND EQUIPPED TO MEET THE STATE'S STRINGENT ANTI-SMOG STANDARDS.

KOMATSU ZENOAH Co, MUST WARRANT THE EMISSION CONTROL SYSTEM ON YOUR LAWN AND GARDEN EQUIPMENT ENGINE FOR THE PERIODS OF TIME LISTED BELOW PROVIDED THERE HAS BEEN NO ABUSE, NEGLECT OR IMPROPER MAINTENANCE OF YOUR LAWN AND GARDEN EQUIPMENT ENGINE.

YOUR EMISSION CONTROL SYSTEM. MAY INCLUDE PARTS SUCH AS THE CARBURETOR, THE IGNITION SYSTEM, AND CATALYTIC CONVERTER. ALSO INCLUDED MAY BE THE HOSES, BELTS, CONNECTORS AND OTHER EMISSION-RELATED ASSEMBLIES.

WHERE A WARRANTABLE CONDITION EXISTS, KOMATSU ZENOAH Co. WILL REPAIR YOUR LAWN AND GARDEN EQUIPMENT ENGINE AT NO COST TO YOU INCLUDING DIAGNOSIS, PARTS AND LABOR.

#### MANUFACTURER'S WARRANTY COVERAGE:

THE 1995 AND LATER UTILITY AND LAWN AND GARDEN EQUIPMENT ENGINES ARE WARRANTED FOR **TWO YEARS.** IF ANY EMISSION-RELATED PART ON YOUR ENGINE IS DEFECTIVE, THE PART WILL BE REPAIRED OR REPLACED BY KOMATSU ZENOAH Co.

#### **OWNER'S WARRANTY RESPONSIBILITIES:**

-AS THE LAWN AND GARDEN EQUIPMENT ENGINE OWNER, YOU ARE RESPONSIBLE FOR THE PERFORMANCE OF THE **REQUIRED MAINTENANCE LISTED IN YOUR OWNER'S MANUAL.** KOMATSU ZENOAH Co. RECOMMENDS THAT YOU RETAIN ALL RECEIPTS COVERING MAINTENANCE ON YOUR LAWN AND GARDEN ENGINE, BUT KOMATSU ZENOAH Co. CAN NOT DENY WARRANTY SOLELY FOR THE LACK OF RECEIPTS OR FOR YOUR FAILURE TO ENSURE THE PERFORMANCE OF ALL SCHEDULED MAINTENANCE.

-AS THE LAWN AND GARDEN EQUIPMENT ENGINE OWNER, YOU SHOULD BE AWARE, HOWEVER, THAT KOMATSU ZENOAH Co. MAY DENY YOU WARRANTY COVERAGE IF YOUR LAWN AND GARDEN EQUIPMENT ENGINE OR A PART HAS FAILED DUE TO ABUSE, NEGLECT, IMPROPER MAINTENANCE OR UNAPPROVED MODIFICATION.

--YOU ARE RESPONSIBLE FOR PRESENTING YOUR LAWN AND GARDEN EQUIPMENT ENGINE TO A KOMATSU ZENOAH Co. DISTRIBUTION CENTER AS SOON AS A PROBLEM EXISTS. THE WARRANTY REPAIRS SHOULD BE COMPLETED IN A REASONABLE AMOUNT OF TIME, NOT TO EXCEED **30 DAYS.** 

IF YOU HAVE ANY QUESTIONS REGARDING YOU WARRANTY RIGHTS AND RESPONSIBILITIES, YOU SHOULD CONTACT KOMATSU ZENOAH AMERICA INC. AT (770)-381-5147.

### Red Max TRIMMER/BRUSHCUTTER MODEL BC2300DL/BC2600DL/BC3400DL/BC4400DW 2-YEAR LIMITED WARRANTY

**EMISSION-RELATED PARTS,** FOR TWO (2) YEARS FROM THE DATE OF ORIGINAL DELIVERY OF THE MODEL BC2300DL, BC2600DL, BC3400DL OR BC4400DW UNIT, KOMATSU ZENOAH AMERICA INC. (THE COMPANY), THROUGH ANY RedMax DEALER, WILL REPAIR OR REPLACE, FREE OF CHARGE, FOR THE ORIGINAL AND EACH SUBSEQUENT PURCHASER, ANY PART OR PARTS FOUND TO BE DEFECTIVE IN MATERIAL AND/OR WORKMANSHIP. EMISSION-RELATED PARTS ARE:

## THE CARBURETOR ASSY, COIL ASSY, ROTOR, SPARKPLUG, AIR FILTER, FUEL FILTER, INTAKE MANIFOLD, AND THE GASKETS

ALL OTHER PARTS EXCEPT ABOVE PARTS, FOR TWO (2) YEARS OF HOME USE [ ONE (1) YEAR FOR ANY OTHER USE ] FROM THE DATE OF ORIGINAL ANY DELIVERY OF THE MODEL BC2300DL, BC2600DL, BC3400DL OR BC4400DW UNIT, THE COMPANY, THROUGH ANY RedMax DEALER, WILL REPAIR OR REPLACE, FREE OF CHARGE, FOR THE ORIGINAL PURCHASER, ANY PART OF PARTS FOUND TO BE DEFECTIVE IN MATERIAL AND/OR WORKMANSHIP. THIS IS THE EXCLUSIVE REMEDY.

THE PURCHASER SHALL BEAR COSTS OF TRANSPORTING THE UNIT TO AND FROM THE RedMax DEALER.

THE PURCHASER SHALL NOT BE CHARGED FOR DIAGNOSTIC LABOR WHICH LEADS TO THE DETERMINATION THAT A WARRANTED PART IS DEFECTIVE, IF THE DIAGNOSTIC WORK IS PERFORMED AT THE RedMax DEALER.

THE PURCHASER OR OWNER IS RESPONSIBLE FOR THE PERFORMANCE OF THE REQUIRED MAINTENANCE AS DEFINED BY THE MANUFACTURER IN THE OWNER/OPERATOR MANUAL.

ANY WARRANTED PART WHICH IS NOT SCHEDULED FOR REPLACEMENT AS REQUIRED MAINTENANCE, OR WHICH IS SCHEDULED ONLY FOR REGULAR INSPECTION TO THE EFFECT OF "REPAIR OR REPLACE AS NECESSARY" SHALL BE WARRANTED FOR THE WARRANTY PERIOD.ANY WARRANTED PART WHICH IS SCHEDULED FOR REPLACEMENT AS REQUIRED MAINTENANCE SHALL BE WARRANTED FOR THE PERIOD OF TIME UP TO THE FIRST SCHEDULED REPLACEMNET POINT FOR THE PART.

ANY REPLACEMENT PART THAT IS EQUIVALENT IN PERFORMANCE AND DULABILITY MAY BE USED IN NON-WARRANTY MAINTENANCE OR REPAIRS, AND SHALL NOT REDUCE THE WARRANTY OBLIGATION OF THE COMPANY.

THE COMPANY IS LIABLE FOR DAMAGES TO OTHER ENGINE COMPONENTS CAUSED BY THE FAIRURE OF A WARRANTED PARTS STILL UNDER WARRANTY.

THE WARRANTY DOES NOT APPLY TO THOSE UNITS WHICH HAVE BEEN DAMAGED BY NEGLIGENCE OF INSTRUCTION LISTED IN THE OWNER/OPERATOR MANUAL FOR PROPER USE AND MAINTENANCE OF THE UNITS, ACCIDENT MISHANDLING, ALTERATION, ABUSE, IMPROPER LUBULICATION, USE OF ANY PARTS OR ACCESSARIES OTHER THAN THOSE SPECIFIED BY THE COMPANY, OR OTHER CAUSES BEYOND THE CONPANY'S CONTROL.

THIS WARRANTY DOES NOT COVER THOSE PARTS REPLACED BY NORMAL WEAR OR HARMLESS CHANGES IN THEIR APPEARANCE.

#### THERE ARE NO OTHER EXPRESS WARRANTIES.

**IMPLIED WARRANTIES** INCLUDING THOSE OF MERCHANTABILITY AND FITNESS FOR A PARTICULAR PURPOSE **ARE LIMITED** TO TWO (2) YEARS OF HOME USE [ ONE (1) YEAR FOR ANY OTHER USE ] FROM THE ORIGINAL DELIVERY DATE.

LIABILITIES FOR INCIDENTAL OR CONSEQUENTIAL DAMAGE UNDER ANY AND ALL WARRANTIES ARE EXCLUDED.

SOME STATES DO NOT ALLOW LIMITATION ON HOW LONG AN IMPLIED WARRANTY LASTS OR EXCLUSION OR LIMITATION OF INCIDENTAL OR CONSEQUENTIAL DAMAGES, SO THE ABOVE LIMINATION OR EXCLUSION MAY NOT APPLY TO YOU.

THIS WARRANTY GIVES YOU SPECIFIC LEGAL RIGHTS, AND YOU MAY ALSO HAVE OTHER RIGHTS WHICH VARY FROM STATE TO STATE.

IF YOU NEED TO OBTAIN INFORMATION ABOUT THE NEAREST SERVICE CENTER, PLEASE CALL KOMATSU ZENOAH AMERICA INC. AT (770)-381-5147.

**IMPORTANT:** YOU WILL RECEIVE A WARRANTY REGISTRATION CARD AT TIME OF PURCHASE.PLEASE FILL OUT THE CARD AND SEND IT TO RedMax / KOMATSU ZENOA AMERICA WITHIN SEVEN (7) DAYS.BE SURE TO KEEP A COPY FOR YOUR RECORDS.



KOMATSU ZENOAH AMERICA INC. 4344 Shackleford Road Suite 500 Norcross, Georgia 30093

### Débroussailleuse à deux lames réciproques Modèle BC2300DL/BC2600DL/BC3400DL/BC4400DW Garantie limitée à 2 ans

Pièces en rapport avec les émissions de gaz d'échappement : KOMATSU ZENOAH AMERICA INC., par l'intermédiaire de n'importe quel revendeur RedMax, réparera gratuitement ou remplacera gratuitement pour l'acheteur initial et chaque acheteur successif toute(s) pièce(s) se révélant de constitution et/ou de montage défectueux pendant deux (2) ans à compter de la date initiale de livraison d'une unité du modèle BC2300DL/BC2600DL/BC3400DL/BC4400DW. Les pièces en rapport avec les émissions de gaz d'échappement sont:

#### l'assemblage carburateur, l'assemblage bobine, le rotor, la bougie, le filtre à air, le filtre à carburant, la tubulure d'admission et les joints

Toutes autres pièces exceptées celles mentionnées ci-dessus : La société, par l'intermédiaire de n'importe quel revendeur RedMax, réparera gratuitement ou remplacera gratuitement pour l'acheteur initial toute(s) pièce (s) se révélant de constitution et/ou de montage défectueux pendant deux (2) ans en cas d'utilisation privée [un (1) an pour toute autre utilisation] à compter de la date de livraison initiale d'une unité du modèle BC2300DL/BC2600DL/BC3400DL/BC4400DW. Telles sont les limites de la garantie.

Le coût du transport de l'unité jusqu'au revendeur RedMax et depuis celui-ci sera à la charge de l'acheteur.

L'acheteur ne supportera pas le coût de main d'oeuvre du diagnostic qui amène à la conclusion qu'une pièce garantie est défectueuse, si ce diagnostic est effectué chez le revendeur RedMax.

L'acheteur ou propriétaire a pour responsabilité d'effectuer l'entretien obligatoire tel que défini par le fabricant dans le manuel du propriétaire/de l'utilisateur.

Toute pièce garantie dont le remplacement n'est pas prévu dans le cadre de l'entretien obligatoire, ou pour laquelle est seulement prévue une inspection périodique pour "remplacement ou réparation si nécessaire" sera garantie pour la période de garantie. Toute pièce garantie arrivée à l'échéance de son premier remplacement prévu sera garantie jusqu'à celui-ci.

Toute pièce de rechange équivalente en performance ou en durabilité peut être utilisée pour l'entretien hors-garantie ou les réparations hors-garantie, et ce sans réduire l'obligation de garantie incombant à la société.

La société sera tenue responsable des dommages aux autres composants du moteur causés par la défaillance de pièce(s) garantie(s) en période de garantie.

La garantie ne s'applique pas aux unités endommagées par suite de: négligence dans la mise en oeuvre des instructions spécifiées dans le manuel du propriétaire/de l'utilisateur en vue d'une utilisation et d'un entretien correct, fausse manœuvre accidentelle, modification, utilisation abusive, lubrification incorrecte, utilisation de pièces ou d'accessoires autres que ceux spécifiés par la société, ou autres causes hors du contrôle de la société.

Cette garantie ne couvre pas les pièces remplacées en raison de leur usure normale ou de changements d'apparence sans effets.

Il n'existe aucune autre garantie explicite.

Les garanties implicites, celles de négociabilité du produit et de son adaptabilité à un usage défini incluses, sont limitées à deux (2) ans pour un usage privé [un (1) an pour toute autre utilisation] à compter de la date initiale de livraison.

Les responsabilités pour les dommage conséquents ou incidents sont exclues de toutes les garanties.

Certaines provinces n'autorisant pas les limitations à la durée des garanties implicites, ou les exclusions ou limitations relatives aux dommages incidents ou conséquents, la limitation indiquée ci-dessus peut ne pas vous être applicable.

Cette garantie vous donne des droits juridiques spécifiques, et vous pouvez également jouir d'autres droits variant d'une province à l'autre.

Si vous désirez obtenir des informations sur le centre de service le plus proche, veuillez appeler KOMATSU ZENOAH AMERICA INC. au (770)-381-5147

**Note importante:** vous recevrez une carte d'enregistrement de garantie au moment de l'achat. Veuillez la remplir et l'adresser à RedMax / KOMATSU ZENOAH AMERICA sous sept (7) jours en prenant soin de conserver une copie pour vous.



KOMATSU ZENOAH AMERICA INC. 4344 Shackleford Road Suite 500 Norcross, Georgia 30093

#### BC2300DL

IMPORTANT ENGINE INFORMATION THIS ENGINE CONFORMS TO US EPA PH1 AND 1995-1998 CALIFORNIA EMISSION REGULATIONS FOR ULGE ENGINES. ENGINE FAMILY : TKZ025UB24RA ENGINE DISPLACEMENT : 22.5cc REFER TO OWNER'S MANUMAL FOR MAINTE-NANCE SPECIFICATIONS AND ADJUSTMENTS.

**ZENOAH KOMATSU ZENOAH CO.** Komatsu RedMax Made in Japan

#### INFORMATION IMPORTANTE CONCERNANT LE MOTEUR

Ce moteur conformc aux normcs U.S. EPA PH1 et 1995-1998 de la régulementation concernant la pollution de l'air pour les petits moteurs tout-terrain. **Type de moteur : TKZ025UB24RA Cylindrée du moteur : 22,5 cc** Se référer au Manuel de l'utilisateur pour les spécifications d'entretien et les réglages.

ZENOAHKOMATSU ZENOAH CO.KOMATSURedMaxMade in Japan

#### BC2600DL

IMPORTANT ENGINE INFORMATION THIS ENGINE CONFORMS TO US EPA PH1 AND 1995-1998 CALIFORNIA EMISSION REGULATIONS FOR ULGE ENGINES. ENGINE FAMILY : TKZ025UB24RA ENGINE DISPLACEMENT : 25.4cc REFER TO OWNER'S MANUMAL FOR MAINTE-NANCE SPECIFICATIONS AND ADJUSTMENTS.

> ZENOAH KOMATSU ZENOAH CO. Komatsu RedMax Made in Japan



ιζομλιζευ

ZENOAH

κομνις

RedMax Made in Japan

Komatsu zenoah co.

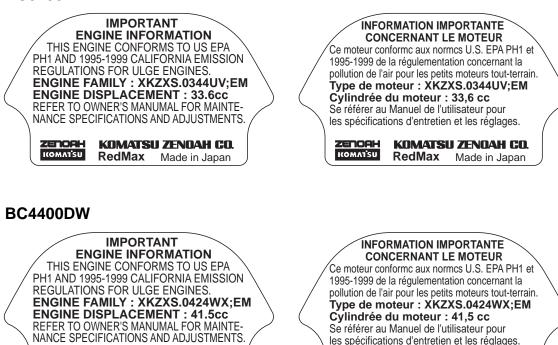
Made in Japan

RedMax

#### **BC3400DL**

ZENOAH

ιζομητίου



KOMATSU ZENOAH CO. RedMax Made in Japan



KOMATSU ZENOAH AMERICA INC. 4344 Shackleford Road Suite 500 Norcross, Georgia 30093